# the tectonics of the double skin:

understanding double façade systems



Occidental Chemical, Niagara Falls

# The nature of the presentation:

- the purpose of this presentation is to provide an overview of double skin façade systems
- to compare the different types of systems
- how they function (differently than common curtain wall)
- to look at various building applications
- the presentation will NOT address issues of cost and ultimate performance in any detail as this information is not available





Double skin building façades are being used on a number of vanguard buildings that are being held forward as examples of sustainable or green building design. What are these buildings and how do they work? Are they really green???



**Debis Tower** 



Helicon, Finsbury Pavement



Tjibaou Cultural Center

# How is it different from a curtain wall?

The double skin façade system is essentially a pair of glass skins separated by an air corridor.


The main layer of glass is *usually* insulating and is very similar to a standard curtain wall.


There is an extra layer of glass that is added to the system.

The air space between the two layers acts as an insulating barrier against temperature extremes, noise, and wind.


Sun shading devices are often located between the two skins.

# Recommended reading and image sourcing:






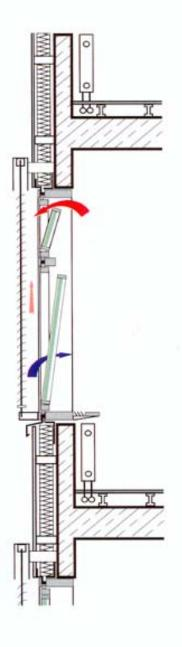




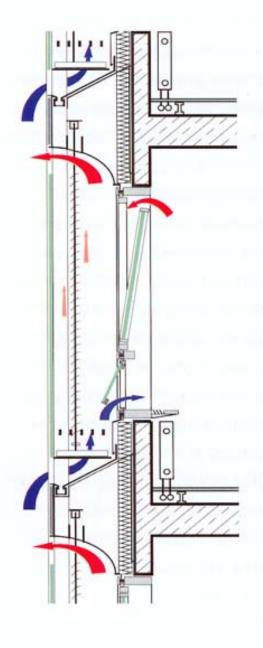




The coloured squares will be used throughout the powerpoint to provide text references.



1.1 Comparison of single-skin and double-skin facade construction.

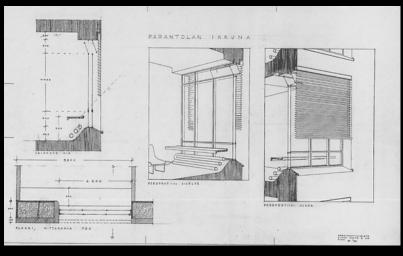


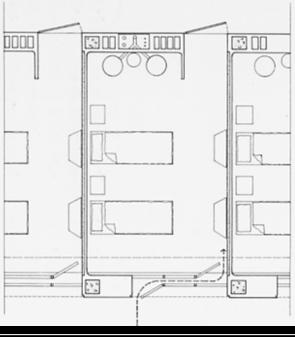
Double skin façade construction is based upon a multi-layer principle.

# **Early History:**

#### Paimio Tuberculosis Sanitarium, Alvar Aalto, 1929-1933



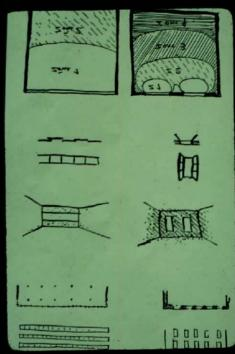







The early double façade configuration of the triple-mullioned windows in the patients' wing exemplified Aalto's concern for the human aspect and patients' needs. This early double skin technology was a subtle improvement on the conventional European double skin system prevalent at the time, but it was Aalto's overall humanistic design philosophy, which placed the user at its center, that elevated this sanitarium above its overall functionalist design.

#### Le Corbusier: Le Mur Neutralisant 1933 - 1947





Le Corbusier's Mur Neutralisant was an early experiment with a type of double skin façade system. It proposed the use of blowers to circulate heated air between two layers of glazing. It was not constructed as proposed, instead installed as sealed glazing that failed miserably. The entire façade was redesigned with operable windows. These images of the Cite de Refuge show the current façade condition.





# Basic Types:

There are 4 basic types of double skin systems:

- Buffer Façade
- Extract-Air Façade
- Twin-Face Façade
- Hybrid Façade

(As defined by Architectural Record Con-ed article by Lang and Herzog. Different/more complex definitions by Battle McCarthy.)

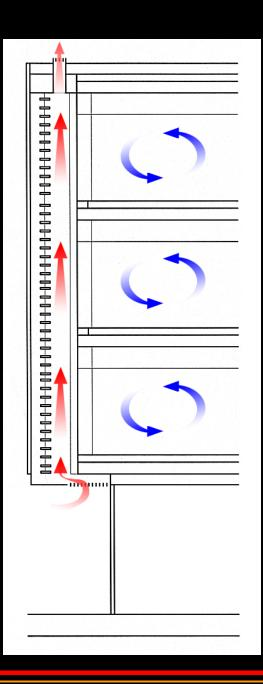


RWE Building, Germany

# Buffer Façade:

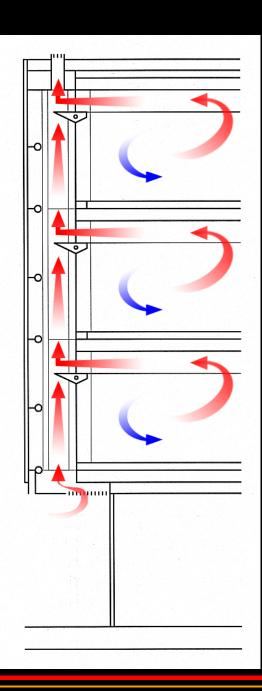
- dates back some 100 years
- predates insulating glass and were invented to maintain daylight into buildings while increasing insulating and sound properties of the wall system
- use two layers of single glazing spaced 250 to 900 mm apart, sealed and allowing fresh air into the building through additional controlled means

   either a separate HVAC system or box type windows which cut through the overall double skin
- shading devices can be included in the cavity
- modern example of this type is the Occidental Chemical/Hooker Building in Niagara Falls, New York



# Extract-Air Façade:

- comprised of a second single layer of glazing placed on the interior of a main façade of double-glazing (thermopane units)
- the air space between the two layers of glazing becomes part of the HVAC system. The heated "used" air between the glazing layers is extracted through the cavity with the use of fans and thereby tempers the inner layer of glazing while the outer layer of insulating glass minimizes heat-transmission loss.
- fresh air is supplied by HVAC and <u>precludes</u> natural ventilation.



#### Extract-Air Façade cont'd:

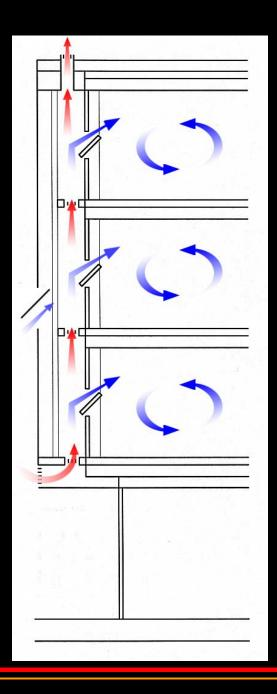
- the air contained within the system is used by the HVAC system
- these systems tend not to reduce energy requirements as fresh air changes must be supplied mechanically
- occupants are prevented from adjusting the temperature of their individual spaces
- shading devices are often mounted in the cavity. Again the space between the layers of glass ranges from around 150 mm to 900 mm and is a function of the space needed to access the cavity for cleaning as well as the dimension of the shading devices
- this system is used where natural ventilation is not possible (for example in locations with high noise, wind or fumes).



Helicon Building, Finsbury Pavement, London

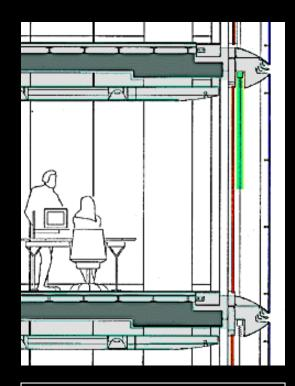
#### Twin-Face Façade:

- consists of a conventional curtain wall or thermal mass wall system inside a single glazed building skin
- outer glazing may be safety or laminated glass or insulating glass
- shading devices may be included
- normally have an interior space of at least 500 to 600 mm to permit cleaning
- distinguished from both Buffer and Extract Air systems by their inclusion of openings in the skin to allow for natural ventilation
- single-glazed outer skin is used primarily for protection of the air cavity contents (shading devices) from weather
- the internal skin offers the insulating properties to minimize heat loss.



# Twin Face Façade cont'd:

- outer glass skin is used to block/slow the wind in high-rise situations and allow interior openings and access to fresh air without the associated noise or turbulence
- Windows on the interior façade can be opened, while ventilation openings in the outer skin moderate temperature extremes within the façade
- use of windows allows for night-time cooling of the interior thereby lessening cooling loads of the building's HVAC system.
- For sound control, the openings in the outer skin can be staggered or placed remotely from the windows on the interior façade
- RWE Tower in Germany would typify a classic Twin-Face building.




**RWE** section

# Hybrid Façade:

The hybrid façade is a system that combines one or more of the basic characteristics of the 3 main typologies to create a new system.

Renzo Piano's Tjibaou Cultural Center in New Caledonia would be an example of this type.





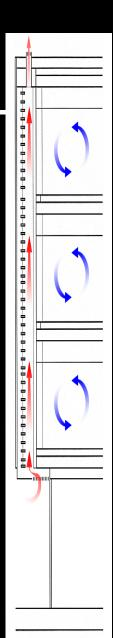
# The Air Space:

#### Divided

- compartmentalized by floor and into bays
- best for fire protection and sound transmission
- usually narrower (less floor area)
- intake and outward venting openings in each compartment
- less use of natural physics for air movement

# Undivided

- benefits from stack effect
- •openings at the base let in cool air
- openings at the top can vent overheated air
- can be transformed into atria (Commerzbank) and include plants (oxygen + shading
- usually wider (more floor area)
- can transmit noise and odors

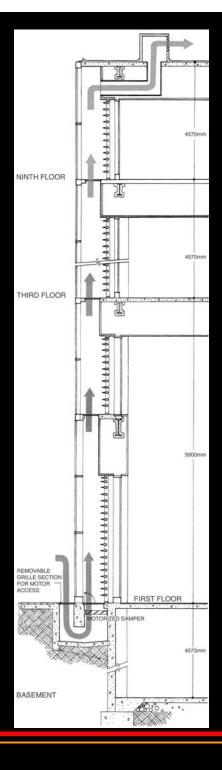


# **Undivided Air Space:**



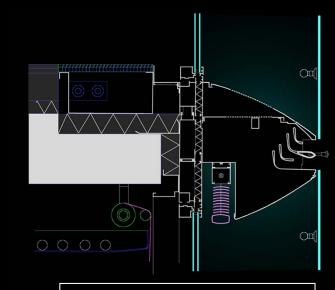
Occidental Chemical, Buffer Space

- The Occidental Chemical Building (Hooker) is a classic undivided air space
- It also boasts the classic problems: intake of dirt at base that is spread to the top
- as this buffer façade does not have any operable windows, noise cannot be transmitted from office to office

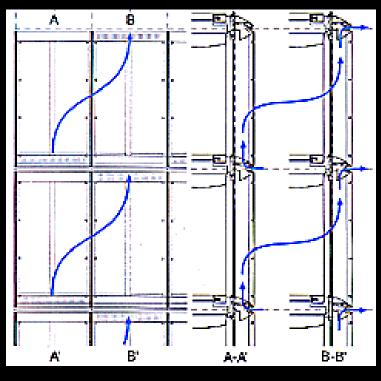


# Divided Air Space:

The air space of the RWE Building is divided, both vertically and horizontally.



The "fish-mouth" detail





# Another view...

The following images are excerpted from this text, which is an excellent (and sadly out of print) source book for detailed and scientific aspects of double façade construction.

In this perspective the author puts forward that the "classification could be made according to the form in which the intermediate space is divided and according to the desired ventilation function." Oesterie-Lieb Lutz-Hausier

# Double-Skin Facades

Integrated Planning



Building Physics Construction Aerophysics Air-Conditioning Economic Viability



Prestel

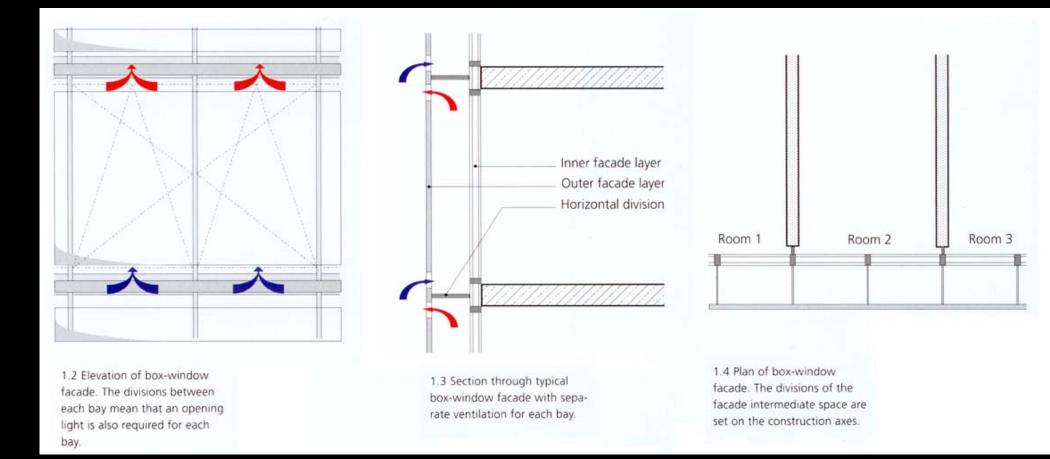
# Four double façade types are proposed:

- box windows
- shaft-box façades
- corridor façades
- multi-storey façades



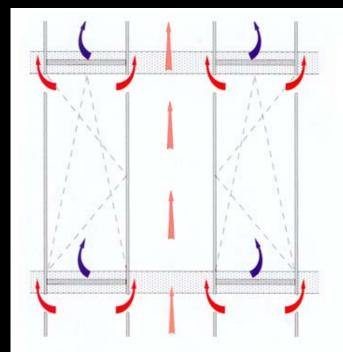


Helicon Building, Finsbury Pavement

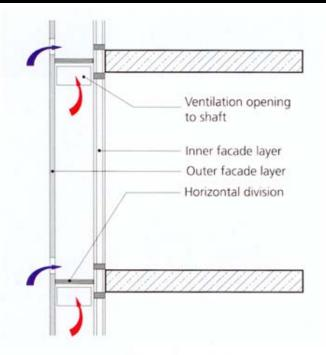


The Box Window Type: oldest form. Consists of a frame with inward opening casements. Openings on external skin for fresh air. Cavity divided horizontally and vertically generally on a room by room basis. The divisions help to prevent passage of sound and smells from room to room. Each window requires its own air intake and extract openings.

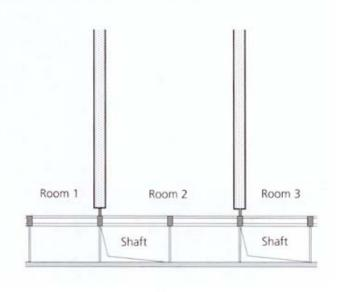
p.13



1.8 Elevation of a shaft-box facade. The arrows indicate the route of the airstream.



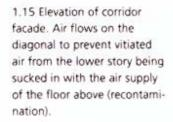
1.9 Section through a shaft-box facade. The arrows indicate the route of the airstream flowing through the box windows into the common ventilation shaft.

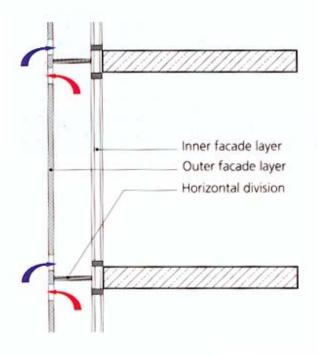


1.10 Plan of a shaft-box facade There are side openings in the shaft divisions in the facade intermediate space.

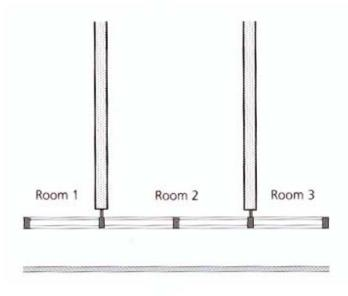
p.18

The Shaft-box Type: special form of box window based on the twin-face concept. Consists of box windows with continuous vertical shafts that extend over several stories to create a stack effect. Façade consists of an alternation of boxes and shafts. Require fewer openings on the external skin thereby offsetting urban noise infiltration. Best suited to lower rise buildings.





1.16 Section through a corridor facade. Separate circulation for each story.



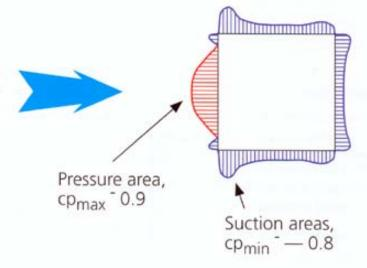
1.17 Plan of a corridor facade. The intermediate space is not divided at regular intervals along its horizontal length.

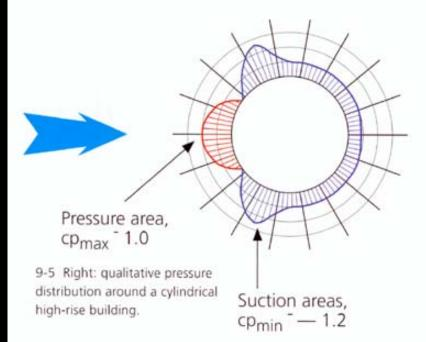
The Corridor Type: the intermediate space between the two skins is closed at the level of each floor. Divisions occur along the horizontal length of the corridor only where this is necessary for acoustic, fire-protection or ventilation reasons. This usually happens at the corners of buildings to prevent cross drafts. Air intake at floor, extract at ceiling.

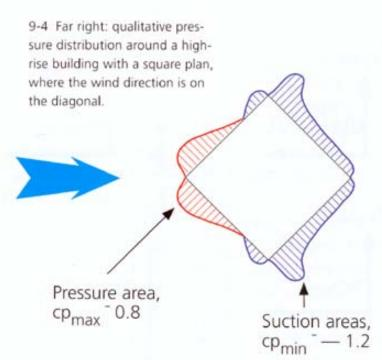
p.20

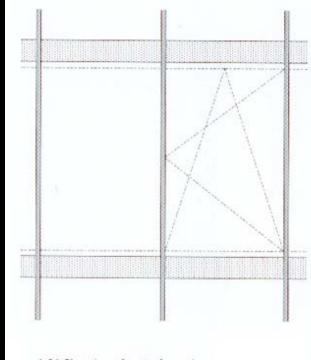
**Divisions** in the façade are usually planned where there is a pressure difference along the façade.

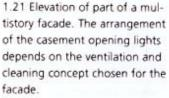
9-3 Far right: qualitative pressure distribution around a highrise building with a square plan, where the wind direction is at right angles to one side.

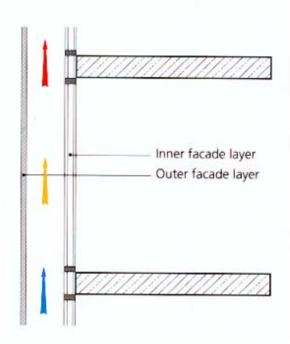




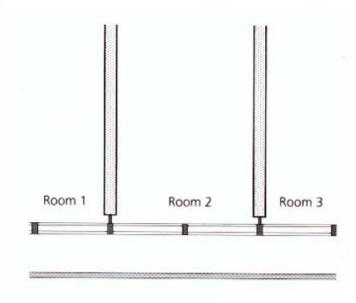








1.22 Section through a multistory facade. The external skin is set independently in front of the inner facade. The intermediate space can be ventilated in all directions.



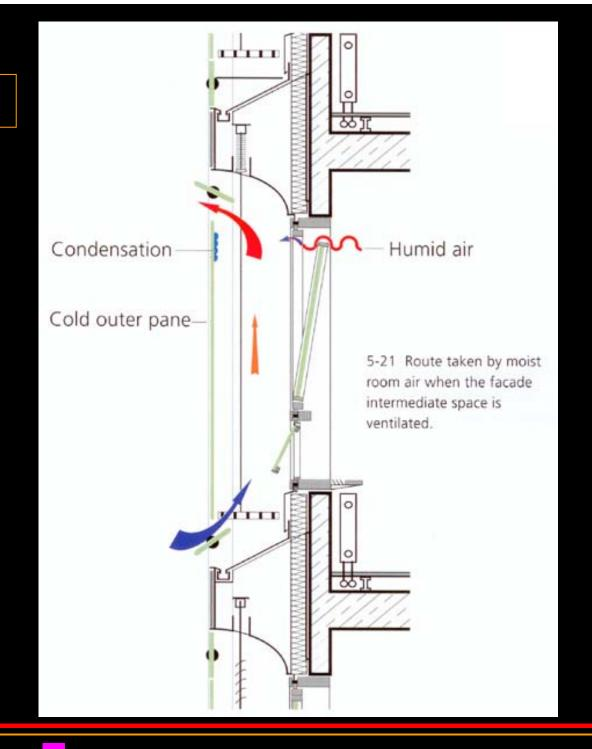
1.23 Plan of a multistory facade. The intermediate space is undivided and can be freely ventilated.

The Multi-storey Façade Type: the intermediate space between the inner and outer layers is adjoined vertically and horizontally by a number of rooms. In some cases this space may extend around the entire building without any divisions. Air intake is at the bottom, exhaust at the top. Does not necessarily require openings all over the exterior of the façade.

# Condensation:

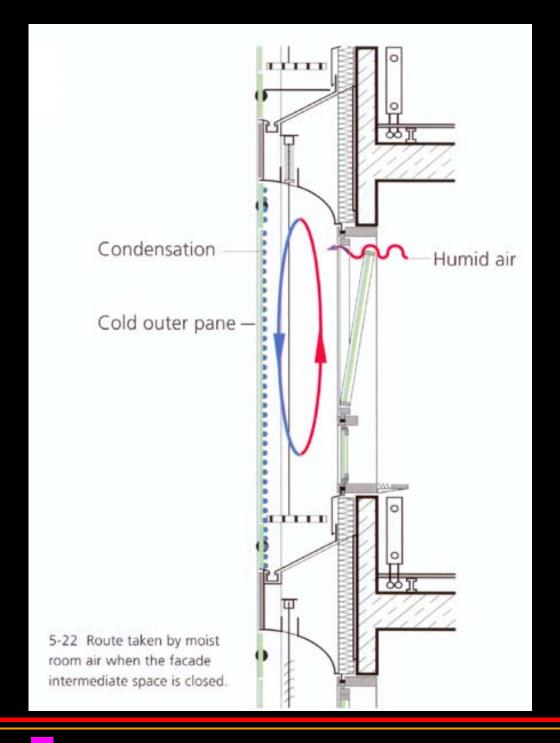
One of the largest concerns in cold climates is the potential for condensation in the air space and on elements/surfaces within that space.

The ventilated cavity assists in the rapid removal of humid air that escapes from the interior, either to the exterior or to the interior HVAC system return air, depending on the particular system design.



If the façade intermediate space is closed, convection currents will cause the warm moist air to come into contact with the cold outer pane and condense.

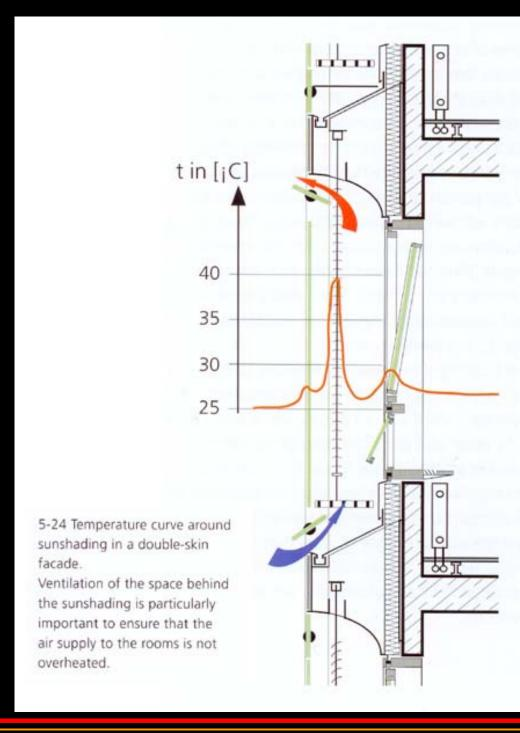
This can be alleviated to a certain extent if the outer pane is double glazed versus single glazed. Normally, these systems double glaze on the exterior and single glaze on the interior.

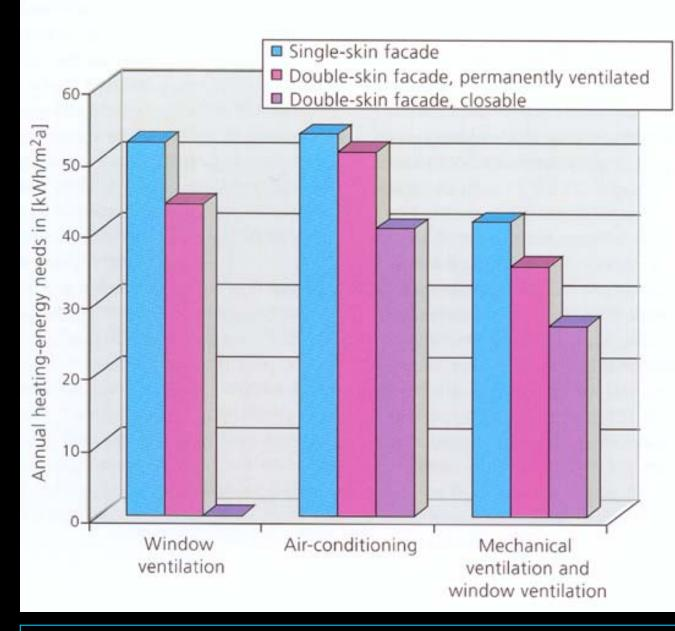


# Sunshades in the cavity:

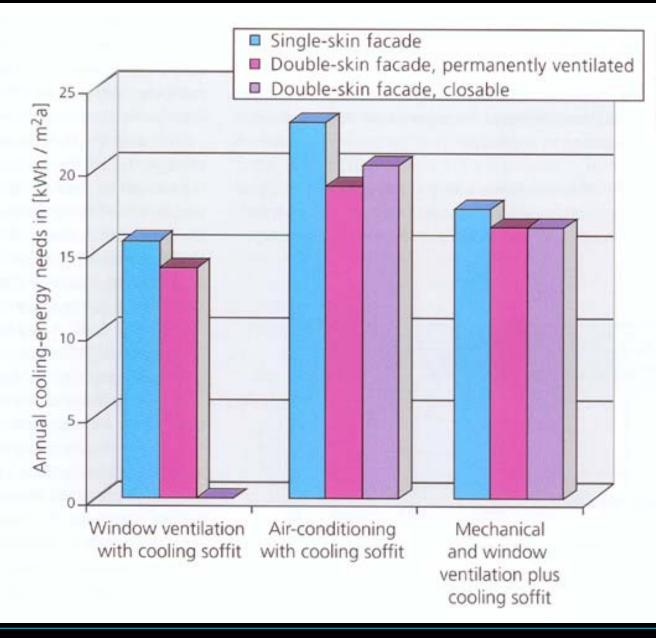
The presence of sunshades in the cavity will alter the heat levels as well as the ventilation paths, depending on the operation and placement of the shades.

Need to ventilate both sides of the cavity to ensure that the interior side is not overheating the room, and that condensation is prevented on the exterior side, adjacent to the glass.

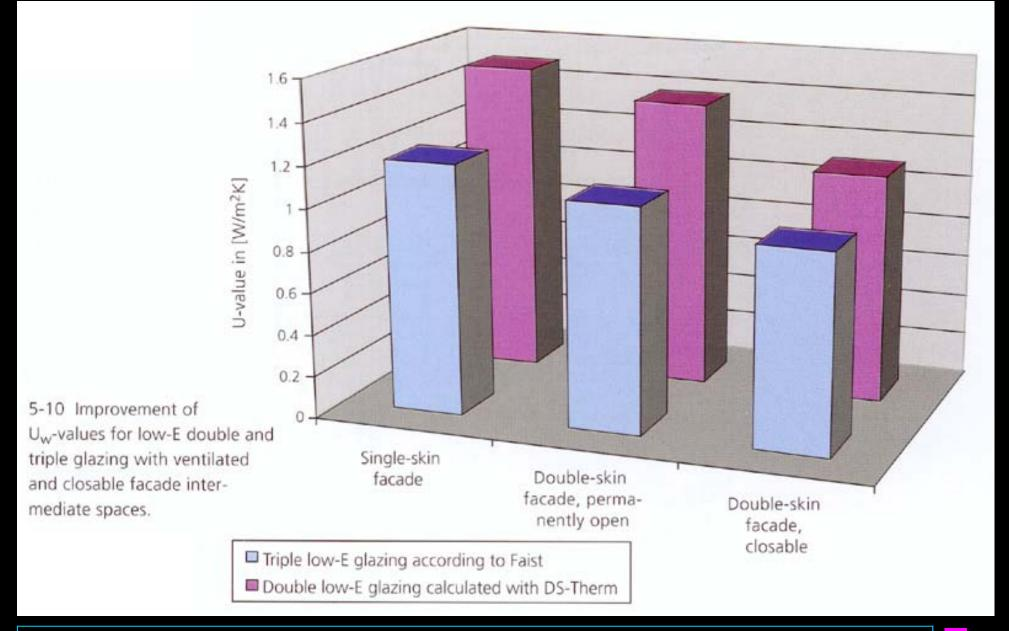




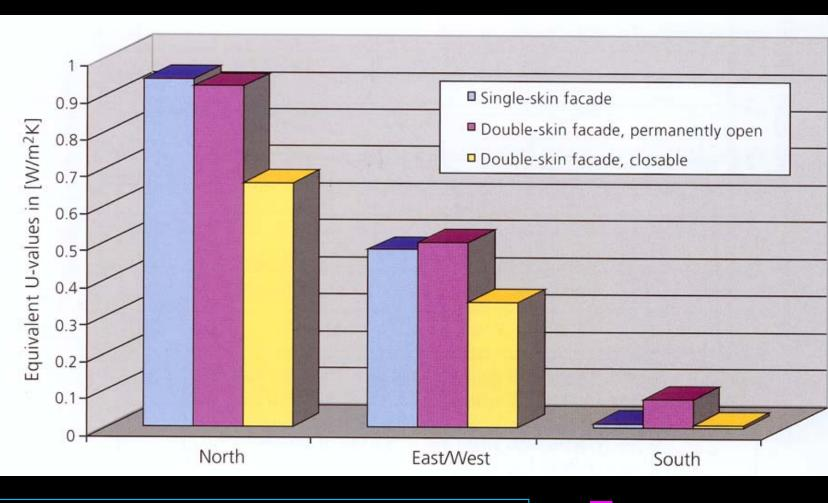
5-23 Data compiled from thermal simulation for building in respect of annual heatingenergy needs; calculated as an average for the four faces of the building.



5-28 Annual cooling-energy needs derived from thermal simulation for building; calculated as mean values for a standard story.



5-9 Equivalent U-value as defined in the thermal insulation regulations currently valid in Germany /T16/, dating from 1995. The coefficient of thermal transmission for a single-skin facade or for the inner layer of a double-skin facade is  $U_w = 1.5 \text{ W/m}^2\text{K}$ .

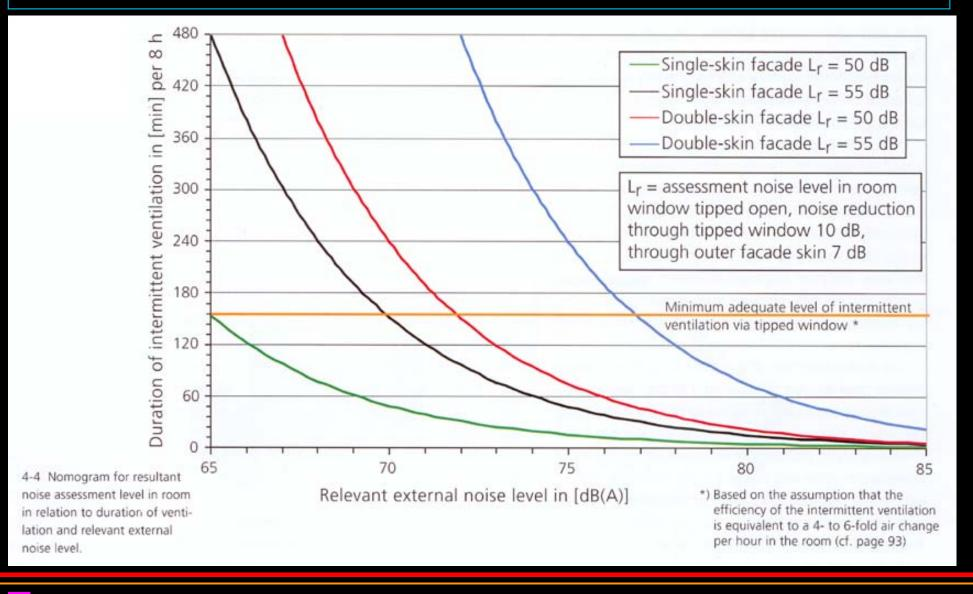


Orientation data comparison: single vs. double façade

p.60


#### Double façade as acoustic barrier:

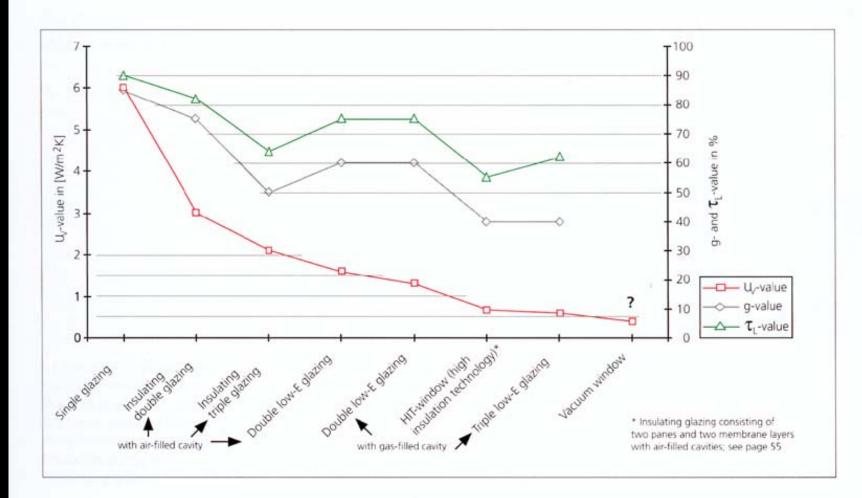
relevant external noise LA, measured in decibels assessment noise level in room Lr, measured in decibels



Acoustic screening barrier in front of Neven-DuMont-Schauberg publishing house, Cologne. Architects: Hentrich Petschnigg und Partner, Dusseldorf







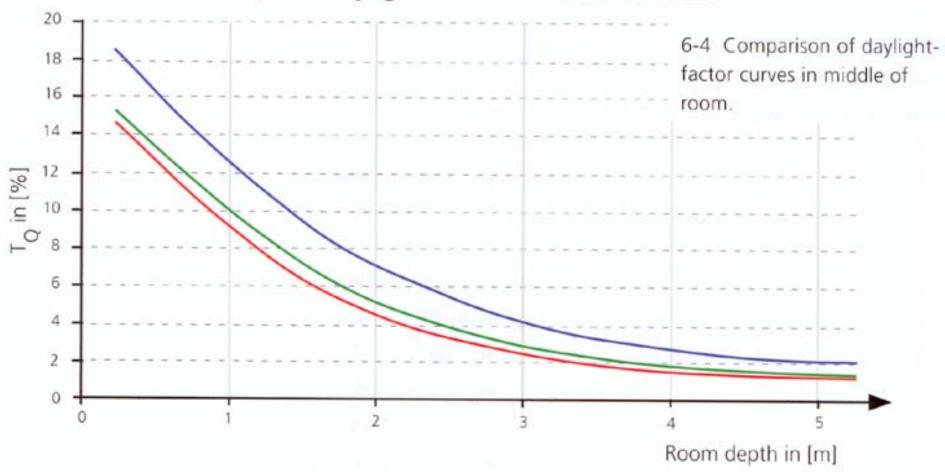
0.2 Development of physical values of various kinds of glazing down to the present day.

U = coefficient of thermal transmission of glazing g = total energy transmission factor  $\tau_L$  = light transmittance (for daylight)

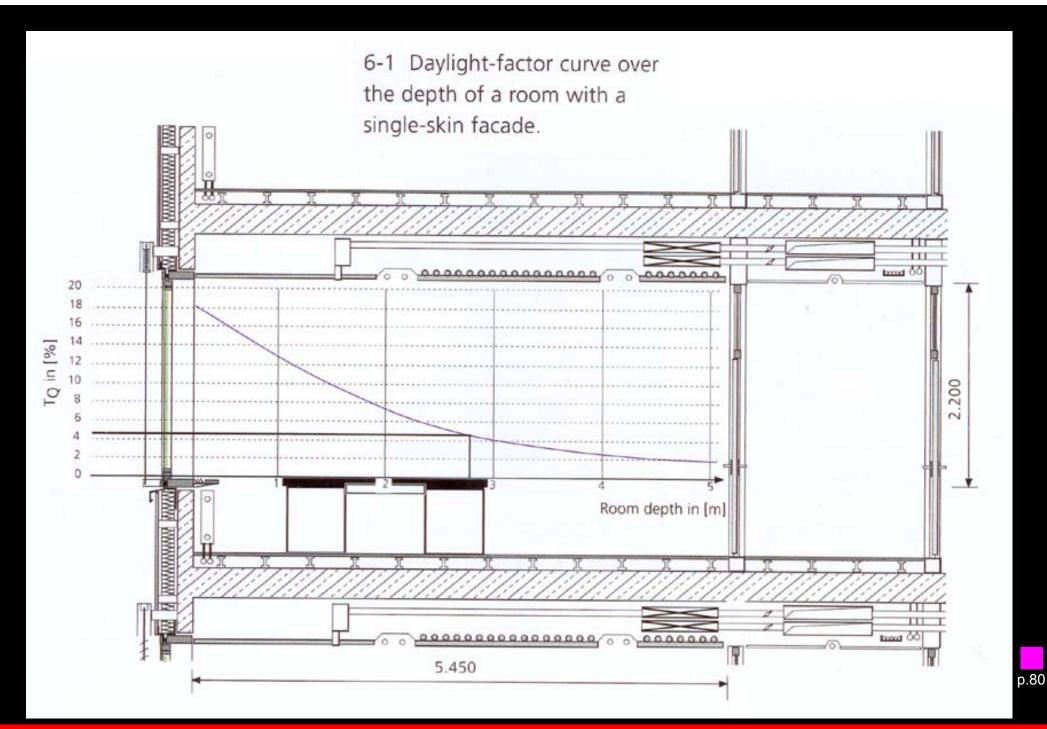
Comparison of conduction values for different glazing systems:

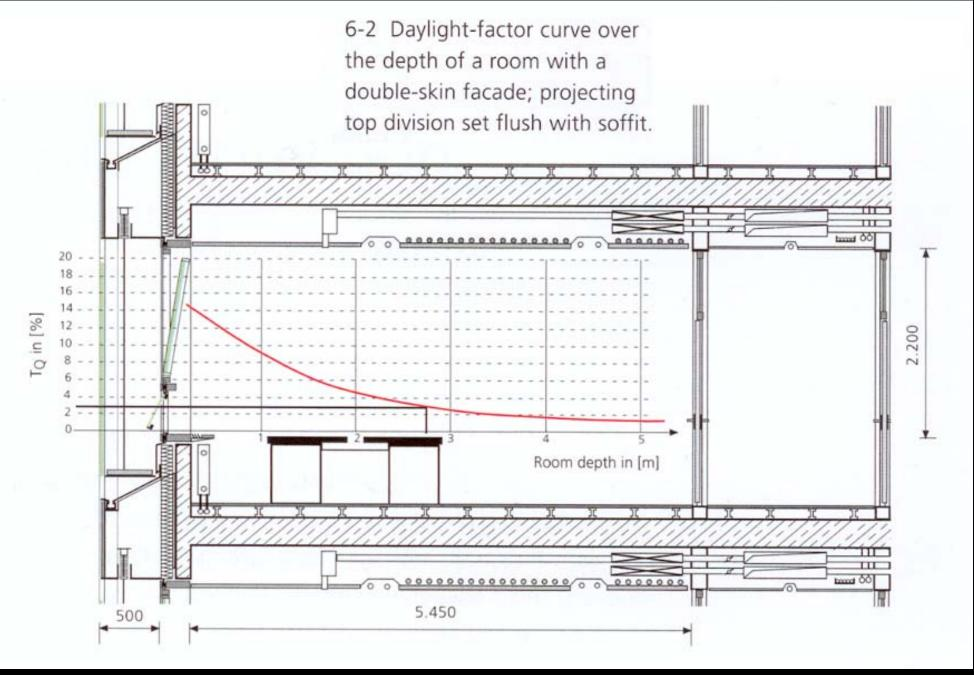
# Daylighting and the double façade:

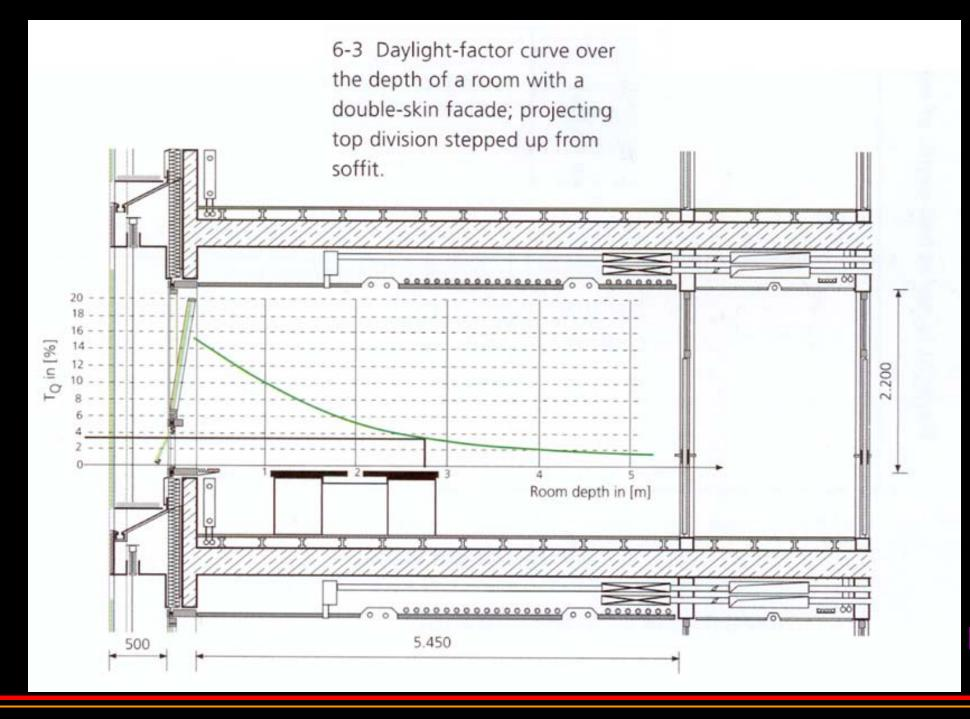


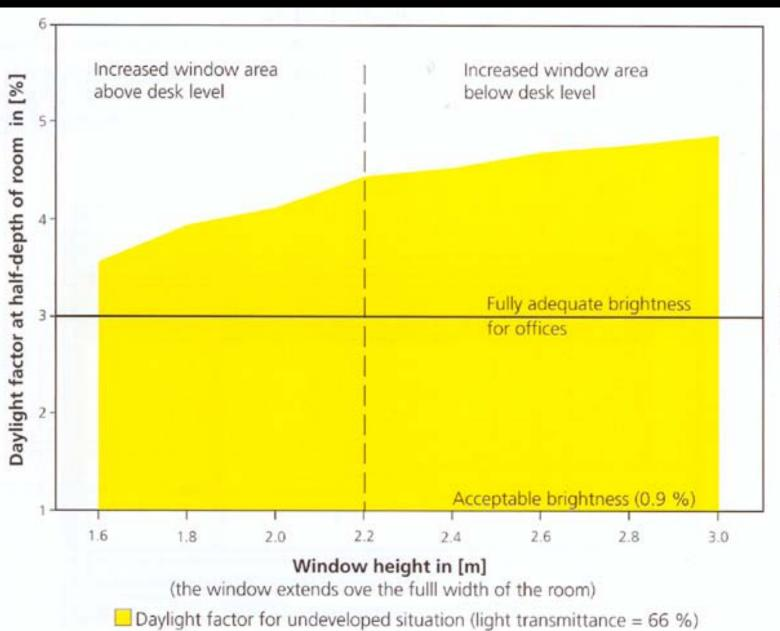


- Single-skin facade without shading
- Double-skin facade, corridor depth 0.5 m, horiz. division 30 cm above top edge inner window
- Double-skin facade, corridor depth 0.5 m, horiz. division flush with top edge inner window





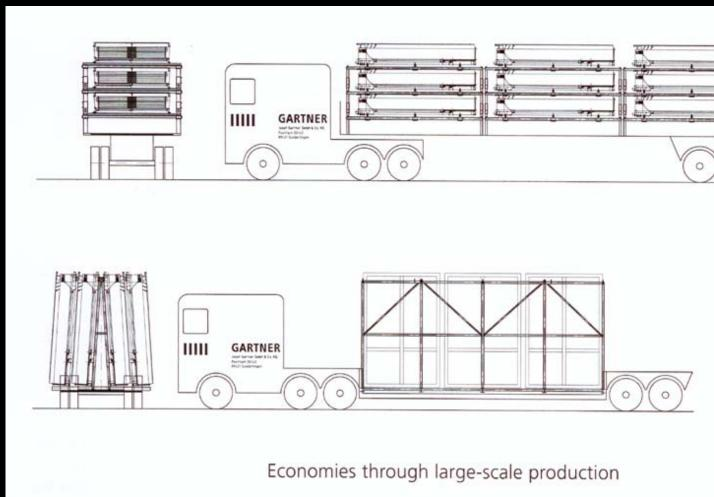




6-5 Changes in daylighting levels with increased height of window.

### Economic considerations:

Double façade systems will be more expensive than normal curtain wall systems. In order to keep down some of the costs, standardization and larger scale production of the units is necessary.



#### Economic considerations, continued:

Other significant economic as well as environmental considerations are:

#### **NEGATIVE:**

- >embodied energy of DF higher than SF
- >capital costs are higher than SF
- >design costs are higher than SF
- >engineering expertise required
- >contractor expertise and experience required

#### **POSITIVE:**

- >IF mechanical systems are designed properly and downsized accordingly, operating costs and space allocations for HVAC will be lower
- >better control and access to daylight
- >higher degree of interior comfort for occupants
- >potentially higher level of user control of façade system
- >access to natural ventilation in building types that have come to deny it

temperate and cold climate case studies:

30+ years of double skin building


Telus Building, Vancouver | Busby + Associates




# Cold and Temperate Climate Issues

- All early examples were constructed in cold and temperate climates
- Need to balance heating and cooling needs
- Examine degree-days to determine which climate dominates (Climate Consultant recommended)
- Design for daylighting balanced with passive heating AND solar avoidance for cooling
- Beneficial to have shades protected in the air corridor as these will be essential to balance heating and cooling needs
- Cleaning and maintenance issues with the air corridor

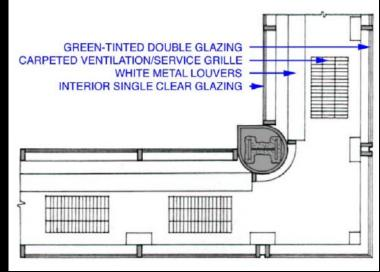
#### Cannon Associates



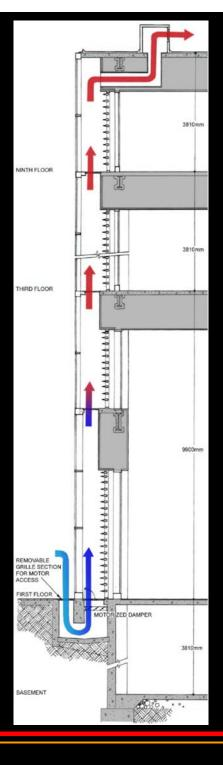


This building is cited in most texts as the first real double façade building. It uses a buffer façade system. The cavity is 1.5 m by 9 m high with open louvers at the top and bottom of the cavity. Shading devices are installed in the cavity. The building was performing better than expected until most of the systems failed in the late 1990s. As a result the shading louvers are fixed and the building is reported to be either too hot or too cold most of the time.



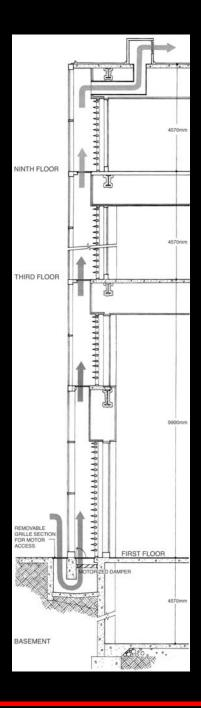


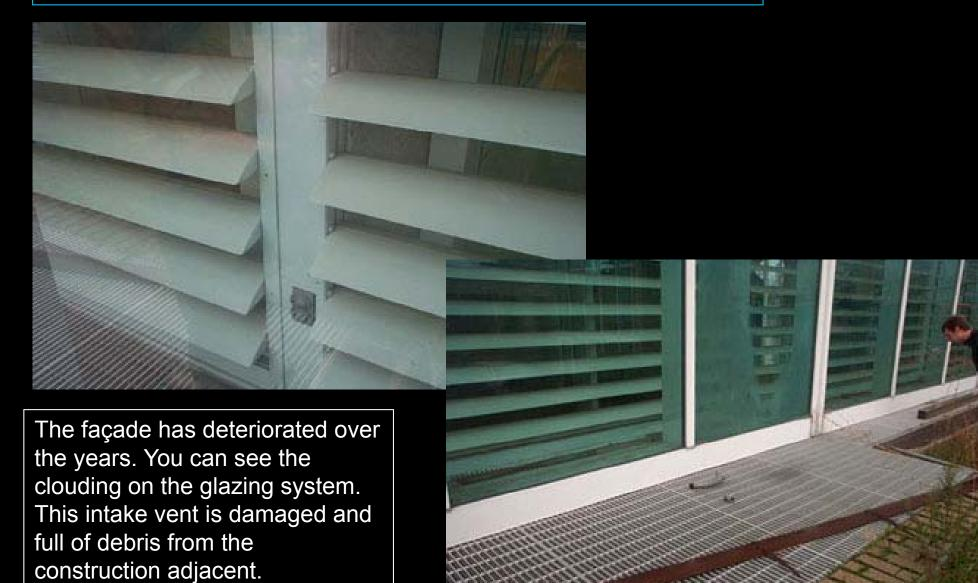
Here we see the details of the buffer cavity. The overall width is around 1.5 meters. It runs unobstructed from the bottom to the top and is not broken at the corners. Intake air is admitted at the base and exhausted at the top. Other than tempering the temperature of the cavity, this air is not mixed with the office air.





- The Occidental Chemical building also goes by the name Hooker
- It is a classic buffer façade system
- The Occidental Chemical Building (Hooker) is a classic undivided air space
- It also boasts the classic problems: intake of dirt at base that is spread to the top
- as this buffer façade
   does not have any
   operable windows, noise
   cannot be transmitted
   from office to office







A visit in June 2006 revealed that all of the shading had been removed from the buffer space, and the ground floor renovated into a T-shirt and souvenir shop.





Existing Façade

#### **ADAPTIVE REUSE:**

Where the Telus Building differs from most all other double façade systems is in its classification as a renovation rather than 100% new construction. The second skin was able to allow for the retention of most of the existing structure and therefore save material costs. The existing concrete structure acts as thermal mass inside the cavity and assists with buffering heat transfer.

The system is twin-face.



Renovated Façade



#### Dampers open



The twin face façade has been added to the south and west sides of the building. The north and east facades either border along a property line and are blank or adjoin another building.

The double façade is approximately 1.2 m wide and runs clear from the base to the top of the building. There are controllable grilles at the bottom which are closed during rush hour or as a function of the exterior temperature.



View of side of added skin



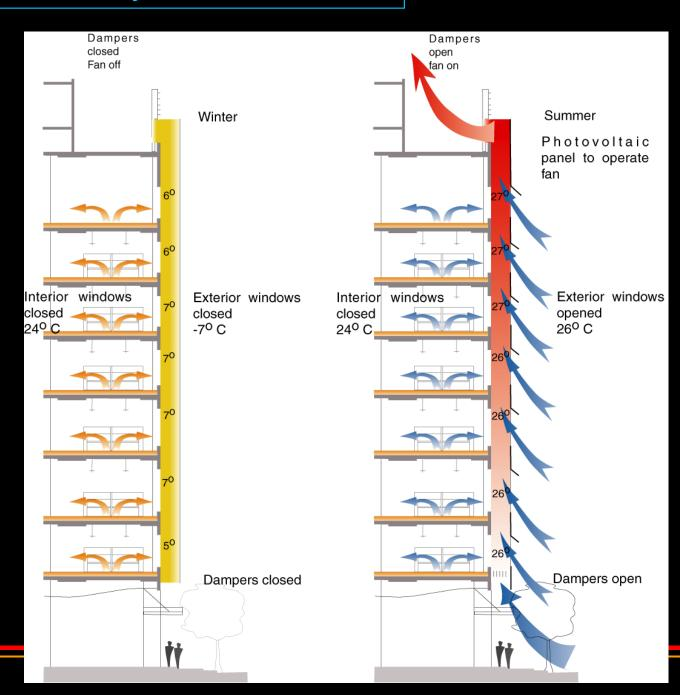
Operable windows

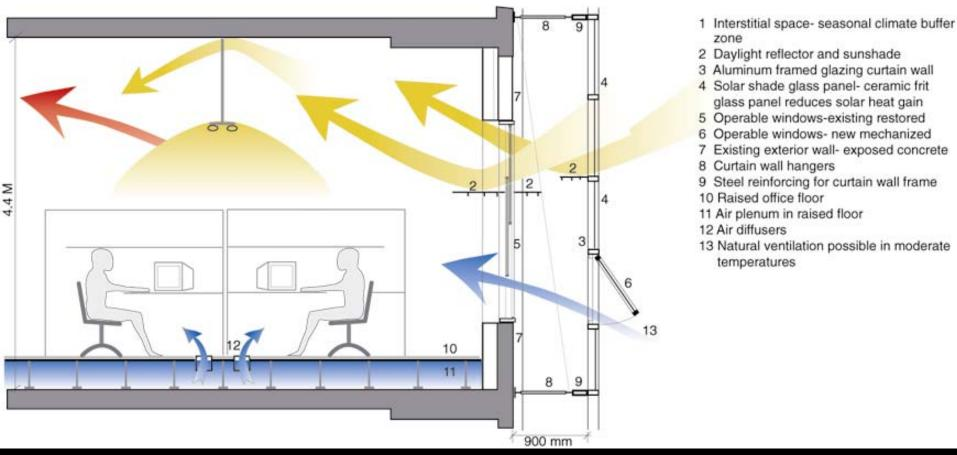
Dampers closed

These diagrams illustrate the *predicted* air flow in the building in winter and summer conditions.

In the winter the dampers are closed, allowing the heat to build up and transfer heat through the thermal mass provided by the existing concrete exterior wall.

In the summer the façade is fully vented, thereby effecting cooling and allowing for user controlled natural ventilation.





This section shows how the room is intended to function. The exterior glazed wall incorporates operable windows, clear vision glazing and ceramic frit glazing to absorb some of the sun's heat and block a certain amount of solar gain. The existing interior windows were able to be retained at great cost saving. User control is provided for in the access to natural ventilation. Elaborate sun shades are not provided, but the small proportion of glass to solid wall ratio of the existing ratio blocks a great deal of solar.









Views inside cavity

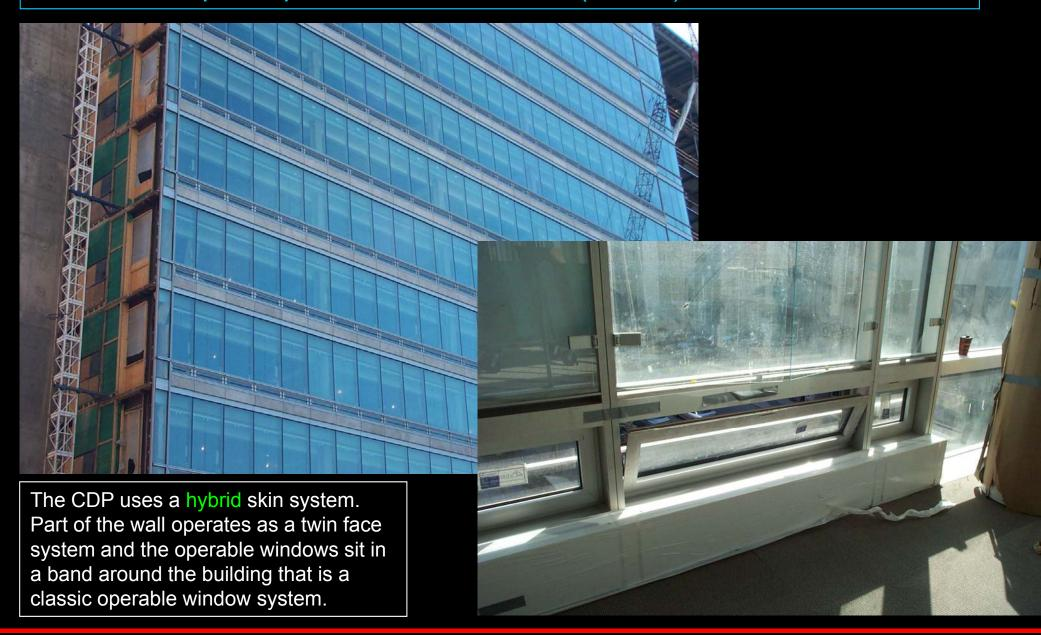
Interior shades



Eric Gauthier Architect with Andre Potvin University of Laval double skin design



The CDP is the one of the few double façade buildings to be constructed in a severely cold climate. It incorporates operable windows, solar shading devices and attention to details to obtain a high quality interior environment.







The façade system combines an operable band of windows with a thin double glazing system. The exterior skin is basically a curtain wall. Inside a cavity of around 100mm is an additional layer of glazing. This layer is openable for cleaning. There is also a small gap at the base of this glass to draw interior air into the plenum formed by the two sets of glazing. This air is drawn at the top of the cavity into the return air of the mechanical system, therefore gaining heat in the winter months.



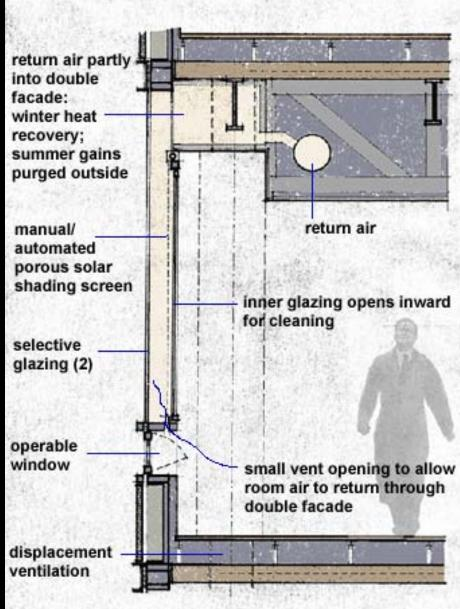
The interior access is problematic for cleaning as furniture needs to be moved.



Here we see on the left the interior layer of glass open. Not present at the time of this visit were the electronic blinds that were fitted into the cavity which would provide user control for unwanted sun and glare.




This section shows the overall construction of the wall system.





The corners of the building are treated differently as the double façade is discontinuous at this point.





# (CCBR) Center for Cellular and Biomolecular Research, U of T, 2005: Behnisch, Behnisch & Partner with Architects Alliance



The CCBR is one of the most current double façade buildings in Canada.

The majority of the proposed double façade survived design and cost cuts and was constructed

The double façade used is a twin face system that incorporates user controlled ventilation.

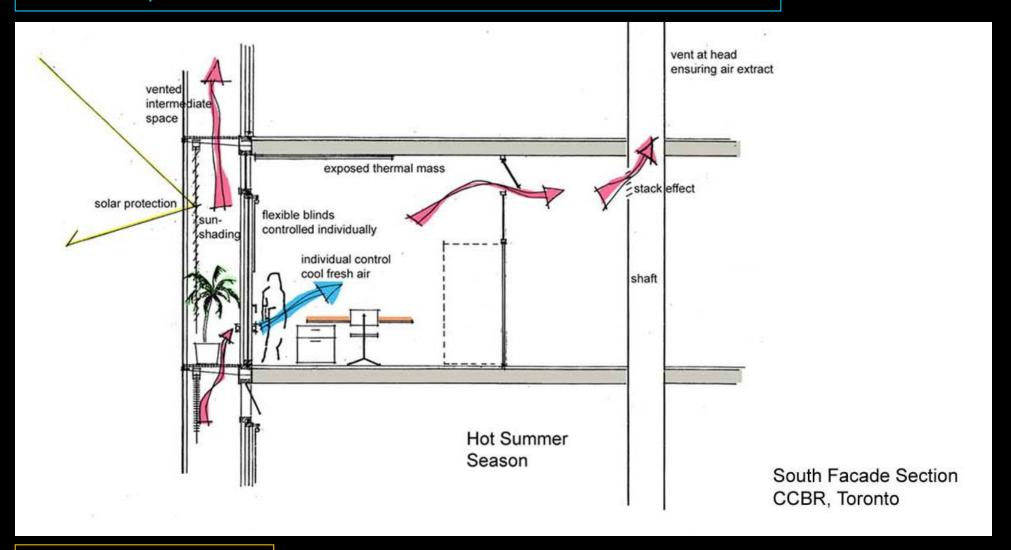
# (CCBR) Center for Cellular and Biomolecular Research, U of T, 2005: Behnisch, Behnisch & Partner with Architects Alliance





Double façade on south face and regular vented glazing on the east face.

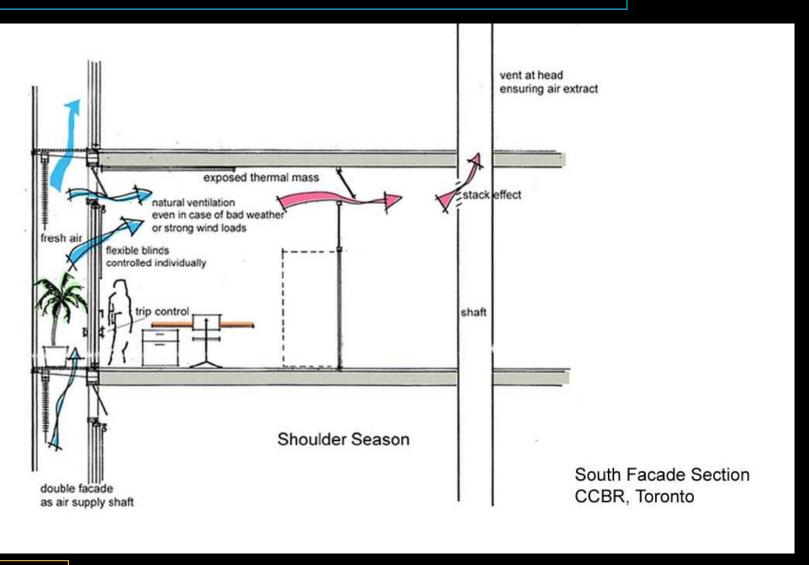
#### CCBR, University of Toronto, 2005: Behnisch, Behnisch & Partner with Architects Alliance



Hot summer season

Shades in cavity protected from weather

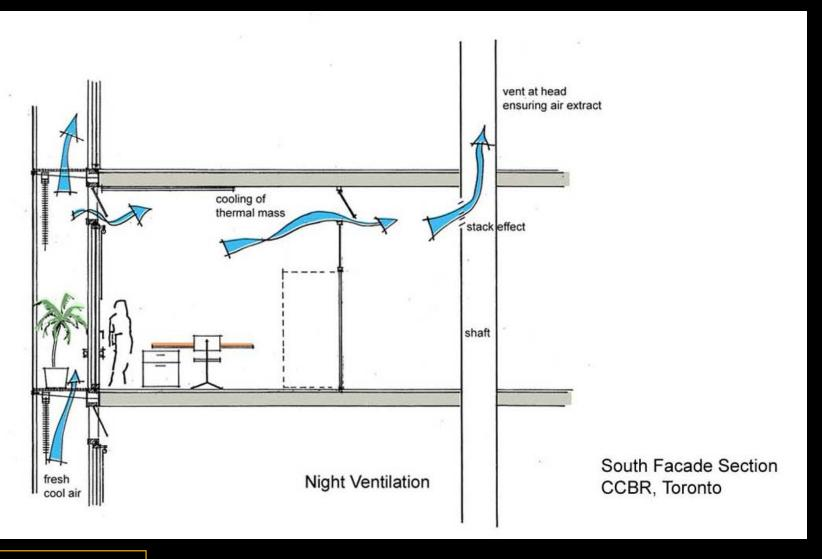
# CCBR, University of Toronto: Behnisch, Behnisch & Partner with Architects Alliance



Shoulder season

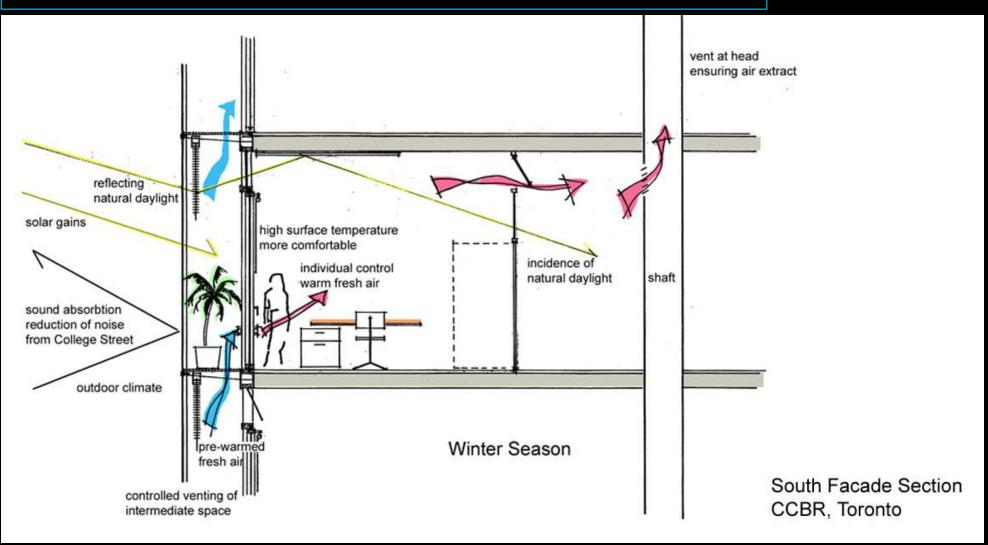
Plants were NOT put in cavity. Not the place for them.

#### CCBR, University of Toronto: Behnisch, Behnisch & Partner with Architects Alliance



Night Ventilation

#### CCBR, University of Toronto: Behnisch, Behnisch & Partner with Architects Alliance



Winter season




The double skin is situated on the south side only. These shots show the inner façade nearing completion. Operable windows from the individual offices can be seen, as well as air intake grilles that align with the ceiling plenum



Double height atrium spaces that are planted with trees occur at various edge conditions along the south façade and are NOT included in the double skin layer.






The outer skin is installed very "elementally", piece by piece, and its outermost dimension is in line with the formerly protruding corner atria.











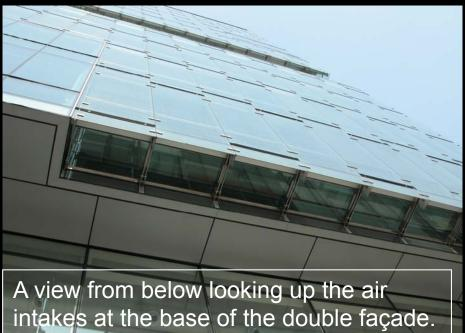
A construction worker wiring the double skin space prior to installation of the outer glazing layer. Private offices are primarily situated behind the double façade.

The east façade is single glazed and also includes operable windows into the labs.













Looking into a finished office and eastward from one of the corner atria, along and through the dimension of the south facing double façade.

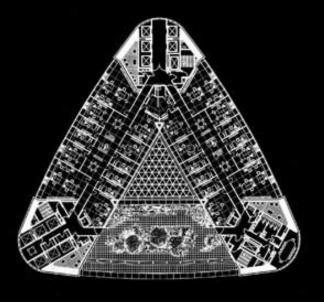


Commerzbank, Frankfurt Germany 1997

Foster + Partners

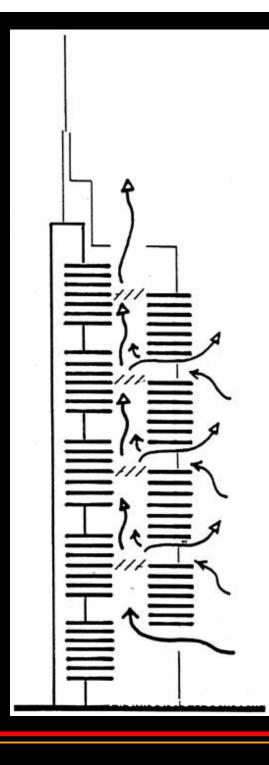
Commerzbank was the result of an international design competition and might be credited with initiating interest in both double façade buildings as well as more environmentally sustainable skyscrapers.





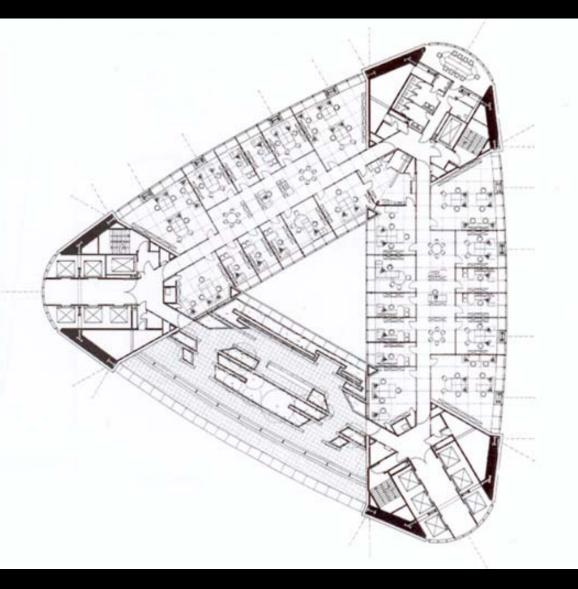


The triangular shaped building has an atrium in the centre with "gardens" and a double façade skin. Central is a reliance on natural systems of lighting and ventilation. Every office in the tower is daylit and has openable windows. External conditions permitting, this allows occupants to control their own environment for most of the year. This strategy results in energy consumption levels equivalent to half those of conventional office towers.



### Figure 99

View of Commerzbank headquarters (model) in urban environment and typical floor plan



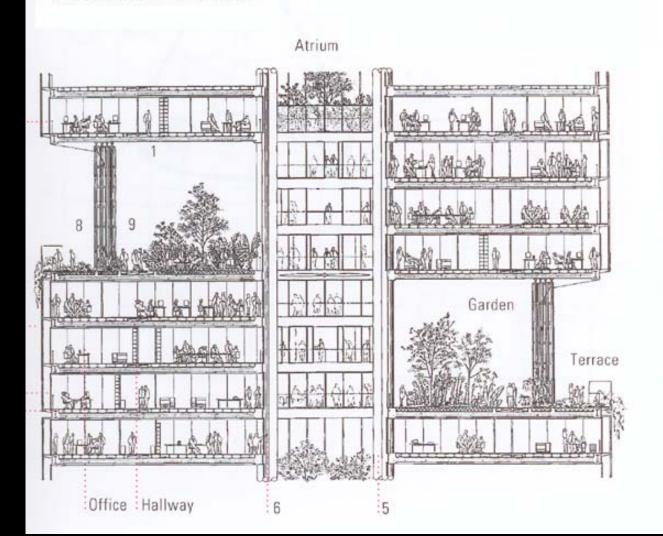
The plan form is triangular, comprising three 'petals', the office floors and a 'stem' formed by a full-height central atrium. Pairs of vertical masts enclose services and circulation cores in the corners of the plan and support eight-storey Vierendeel beams, which in turn support clear-span office floors.

Four-storey gardens are set at different levels on each of the three sides of the tower, forming a spiral of gardens around the building. As a result only two sides of the tower are filled with offices on any level. The gardens become the visual and social focus for village-like clusters of offices. They play an ecological role, bringing daylight and fresh air into the central atrium, which acts as a natural ventilation chimney up the building for the inward-facing offices.

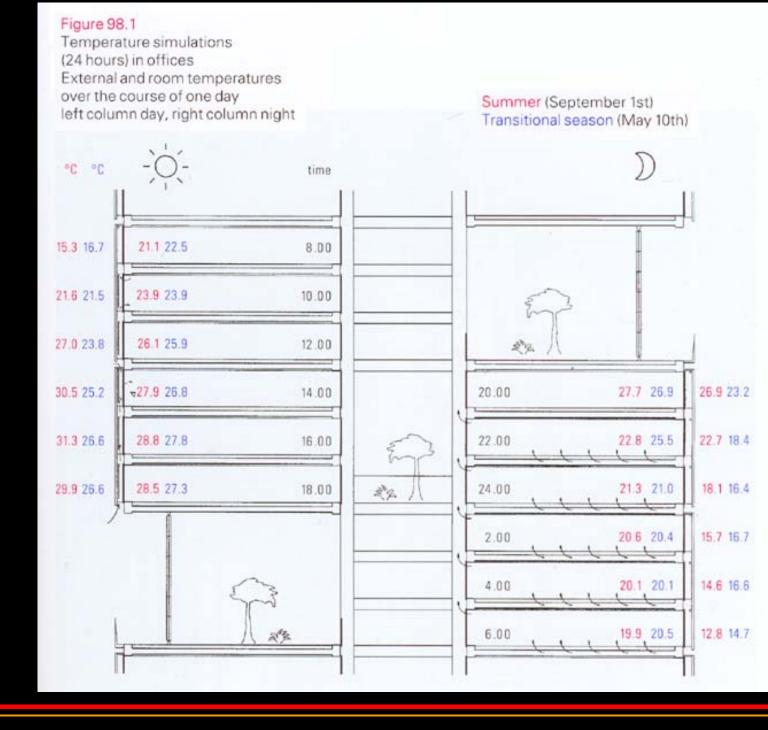
The gardens are also places to relax during refreshment breaks, bringing richness and humanity to the workplace, and they give the building a sense of transparency and lightness from the outside. Depending on their orientation, planting is from one of three regions: North America, Asia or the Mediterranean.

#### Figure 95.3

Cross section of building with winter gardens (draft) Cross section and detail



- pre-stressed concrete ceiling with integrated air ducts
- 2 adjustable sun protection
- 3 single glazing
- 4 double-glazed, floor to ceiling sliding doors
- 5 atrium glazing, floor to ceiling sliding doors
- 6 glazed ballustrade
- 7 girders
- 8 double glazing with openable windows (top and bottom)
- 9 'Vierendeel' (quadrilateral) girder





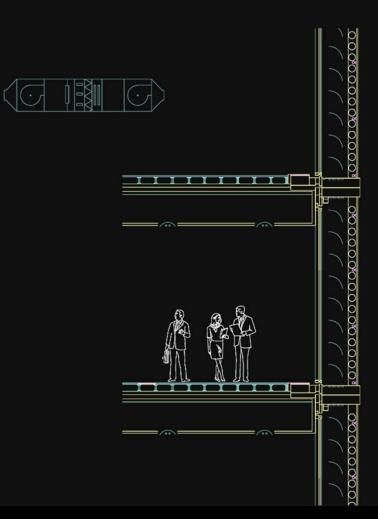
Views through central atrium



#### Helicon, Finsbury Pavement, Sheppard Robson, 1996:







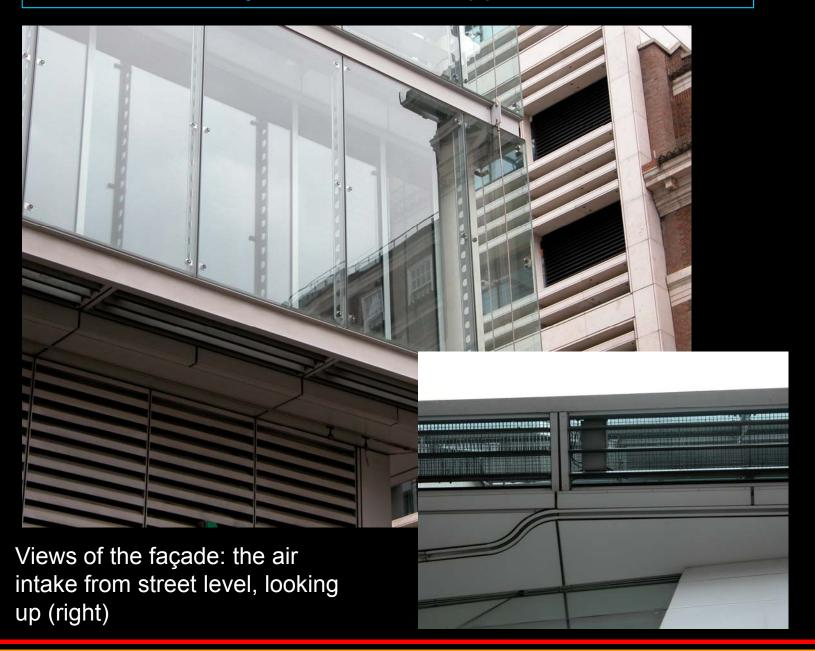
This building is an example of an extract-air system. No natural ventilation is provided. The cavity provides for solar control through quite orientation

specialized

provisions.

shading

### Helicon, Finsbury Pavement, Sheppard Robson, 1996:

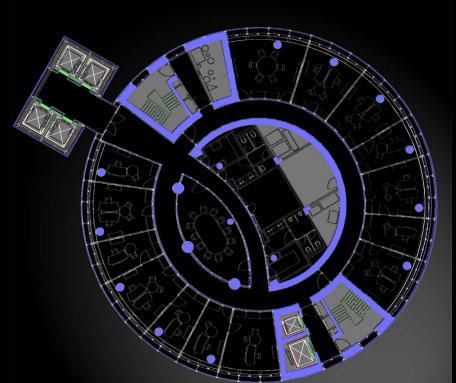






#### RWE AG, Germany, Ingenhoven Overdiek und Partner, 1997





RWE is cited as one of the first high rise examples of double façade construction (Commerzbank would be the other). It uses twin face construction that has a divided air space. The patented "fish mouth" mullion system is used to control air flow in and out of the skin. The building is a response to German laws mandating the minimum distance between workers and daylight.

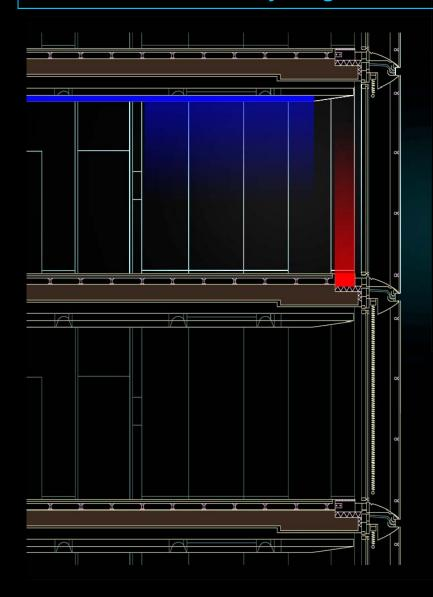
### RWE AG, Germany, Ingenhoven Overdiek und Partner



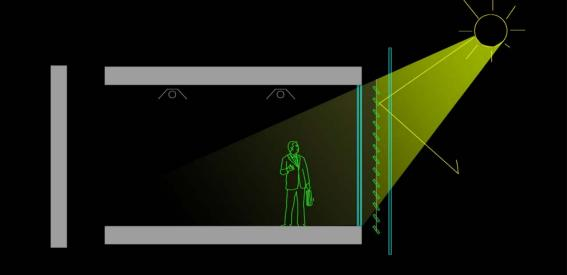


The cavity in the double skin is far narrower than other examples. This is normally the case in divided air spaces. Instead of cleaning the cavity from within (hence the normal 900 to 1200 mm size), RWE has its interior skin operable for cleaning purposes.

# RWE AG, Germany, Ingenhoven Overdiek und Partner



**Wall Section** 



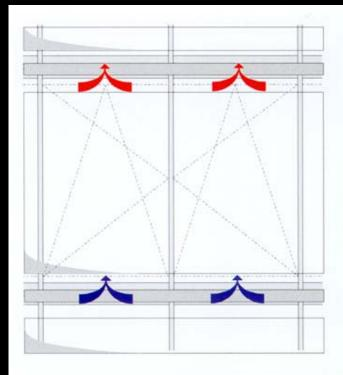
#### **Passive Strategies**

- Exposed thermal mass
- •Height; allows higher temperature differential between supply and exhaust
- Solar controlling glazing
- Good solar shading
- •Low level artificial lighting; link to daylight levels

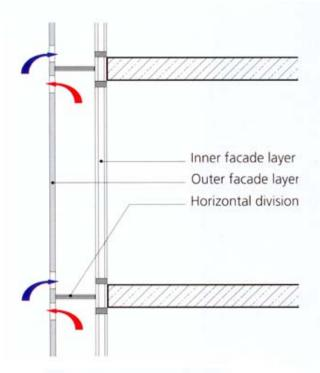
## Potsdamer Platz 1, Berlin (centre building) Architect: Hans Kollhoff



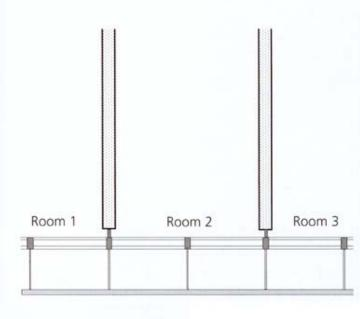
# Box façade type



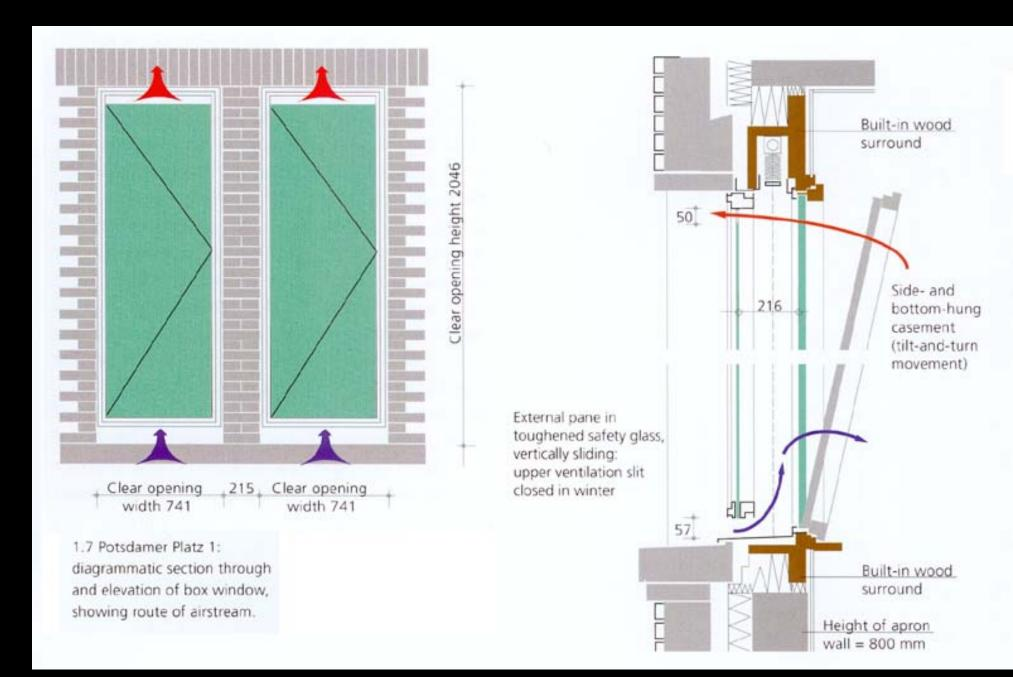
1.2 Elevation of box-window facade. The divisions between each bay mean that an opening light is also required for each bay.



1.3 Section through typical box-window facade with separate ventilation for each bay.



1.4 Plan of box-window facade. The divisions of the facade intermediate space are set on the construction axes.



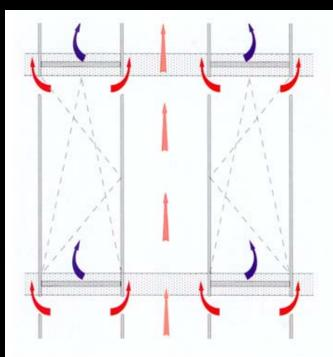


#### ARAG 2000 Tower, Dusseldorf

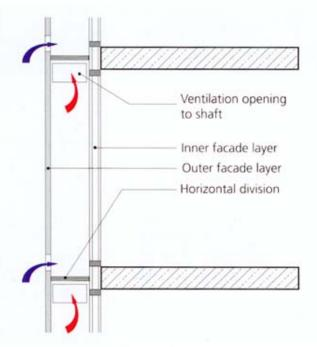
- •RKW Architects in collaboration with Norman Foster
- uses a shaft-box façade type of double skin
- based on twin face concepts
- alternation of box windows with vertical shafts



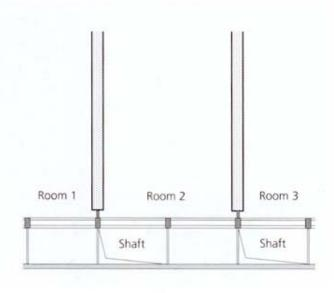
# Shaft-box façade type



1.8 Elevation of a shaft-box facade. The arrows indicate the route of the airstream.



1.9 Section through a shaft-box facade. The arrows indicate the route of the airstream flowing through the box windows into the common ventilation shaft.



1.10 Plan of a shaft-box facade There are side openings in the shaft divisions in the facade intermediate space.

ARAG 2000 section showing flows of fresh and exhaust air throughout the building section

Exhaust air 1.12 Diagram of ventilation Exhaust air opening principle in the 8-story-high opening Services shaft-box facade sections of Ventilaton stack the ARAG 2000 building. Pivoting casement 7th floor 6th floor 5th floor Opening to shaft 4th floor 3rd floor 2nd floor Air-intake Air-intake opening opening 1st floor

Room depth

Bay width

► Fresh air ► Exhaust air



ARAG 2000: view of exterior detail

ARAG 2000: view of interior of double skin shaft-fox façade system

Note that the cavity is of adequate size that it can be entered for cleaning.

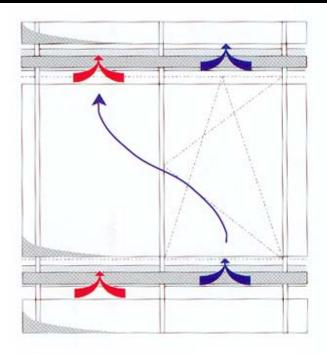


City-Gate, Dusseldorf Architects: Karl-Heinz Petzinka at Ingenhoven, Overdied, Petzinka, Partner 1998

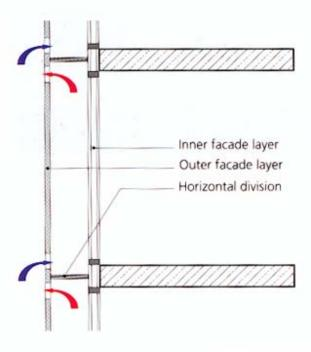
corridor façade type



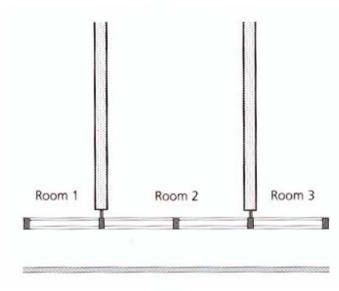
# Corridor façade type



1.15 Elevation of corridor facade. Air flows on the diagonal to prevent vitiated air from the lower story being sucked in with the air supply of the floor above (recontamination).

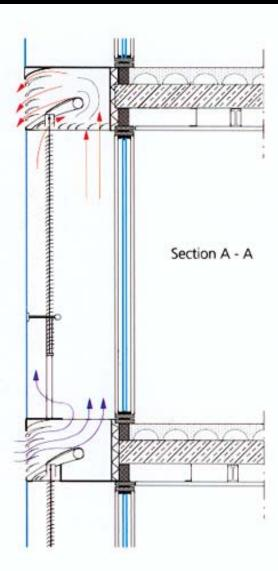


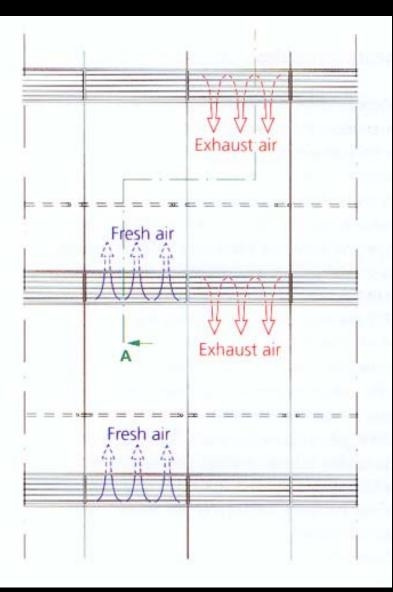
 1.16 Section through a corridor facade. Separate circulation for each story.



1.17 Plan of a corridor facade. The intermediate space is not divided at regular intervals along its horizontal length.

1.19 Section through and elevation of the corridor facade, "City Gate", Düsseldorf. A uniform "ventilation box" was used for all air-intake and extract elements.





City-Gate: view of corridor façade around exterior

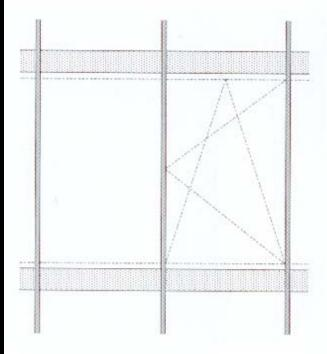


Victoria Ensemble, Cologne, Germany "conical building" Architect: Thomas van den Valentyn 1996

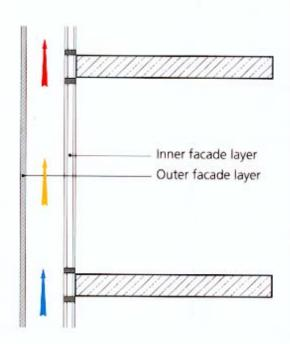
multi-storey façade



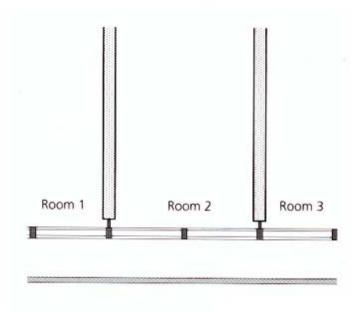
# Multi-storey façade type



1.21 Elevation of part of a multistory facade. The arrangement of the casement opening lights depends on the ventilation and cleaning concept chosen for the facade.



1.22 Section through a multistory facade. The external skin is set independently in front of the inner facade. The intermediate space can be ventilated in all directions.

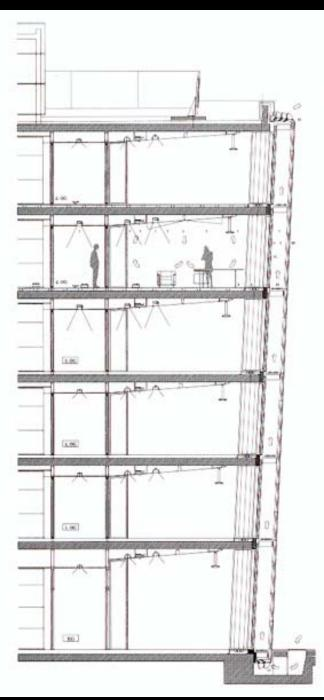


1.23 Plan of a multistory facade. The intermediate space is undivided and can be freely ventilated.

Section through the multi-storey sloped double façade along the exterior wall of the "conical building"

Note the air intake at the base and exhaust at the top of the cavity.

1.24 Section through the multistory facade of the Victoria Ensemble, Cologne. Air streams into the intermediate space via a trench at the foot of the facade, ascends over the height of the building and is emitted at roof level.

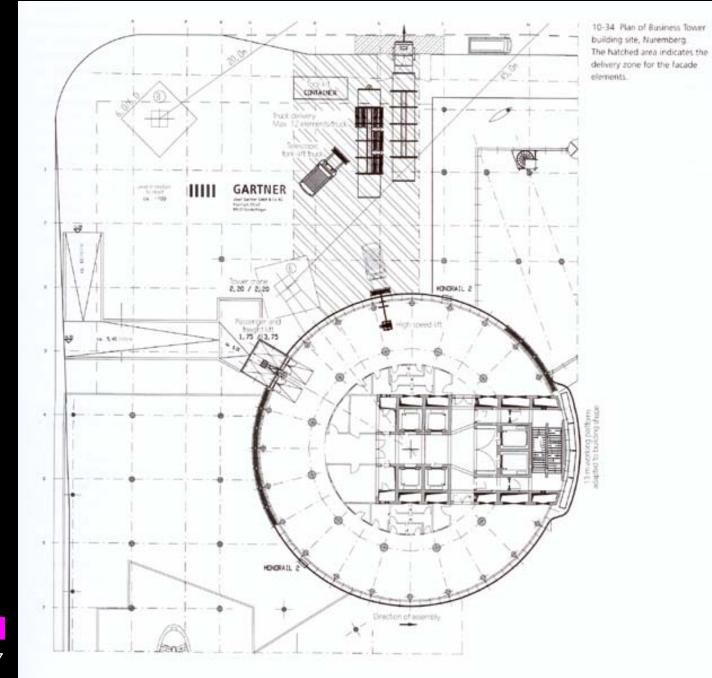


View inside air space of "conical building" façade

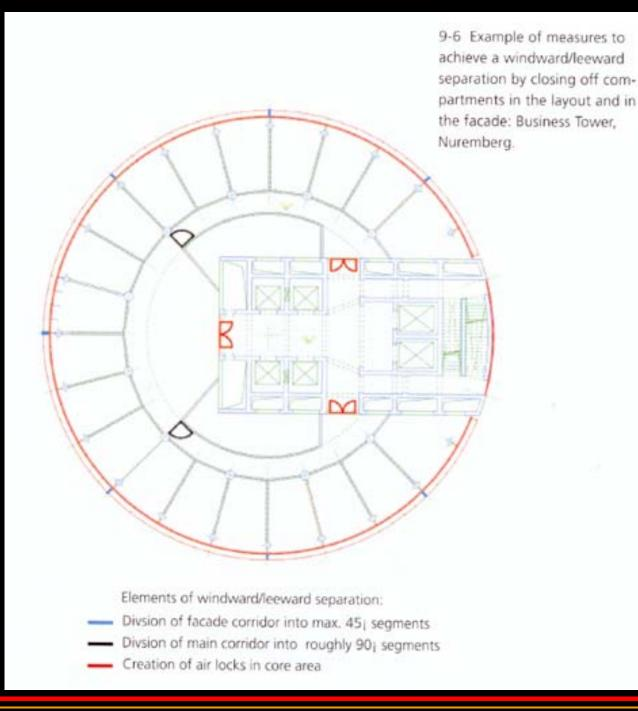


Business Tower, Nuremberg **Architects: Durschinger** + Biefang/Jorg Spengler, 2000 134m tower double skin façade with permanently ventilated cavity unit construction system with extremely high level of prefabrication



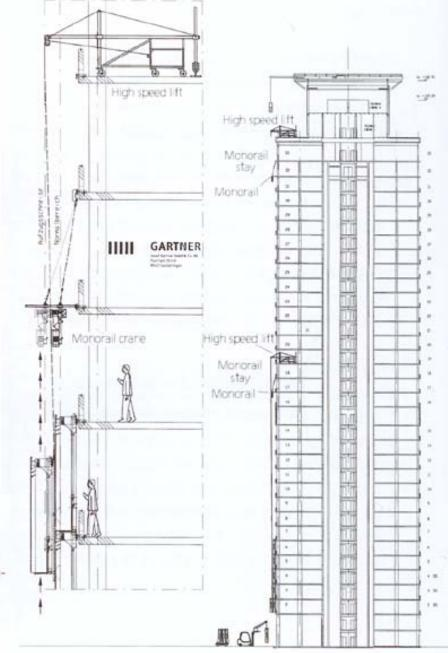


Unlike a smaller building that can benefit via cross ventilation, the tall building must be compartmentalized to prevent cross ventilation across the interior or around the cavity.



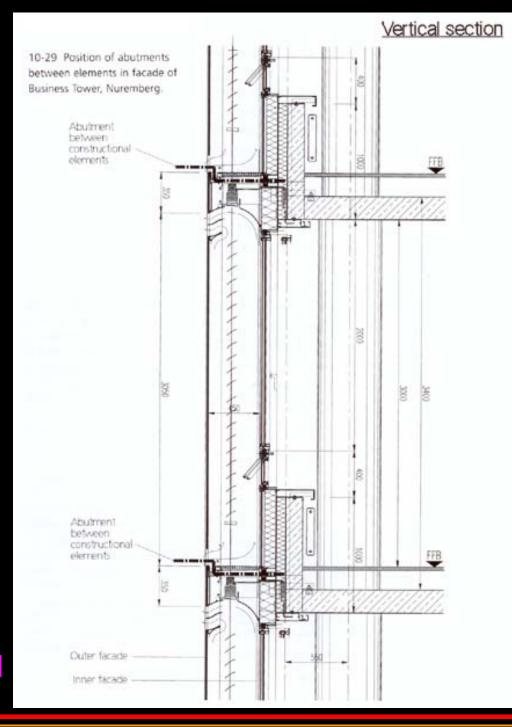
p.115


This project used a high level of prefabrication to design and erect the façade elements.



10-32 Far right: principle of lifting equipment with which the prefabricated elements are hoisted into position for assembly. Example: Business Tower, Nuremberg.

Detail of vertical section through one component. The heavy dashed lines at the floor show the start/finish/connection of one unit to the next.





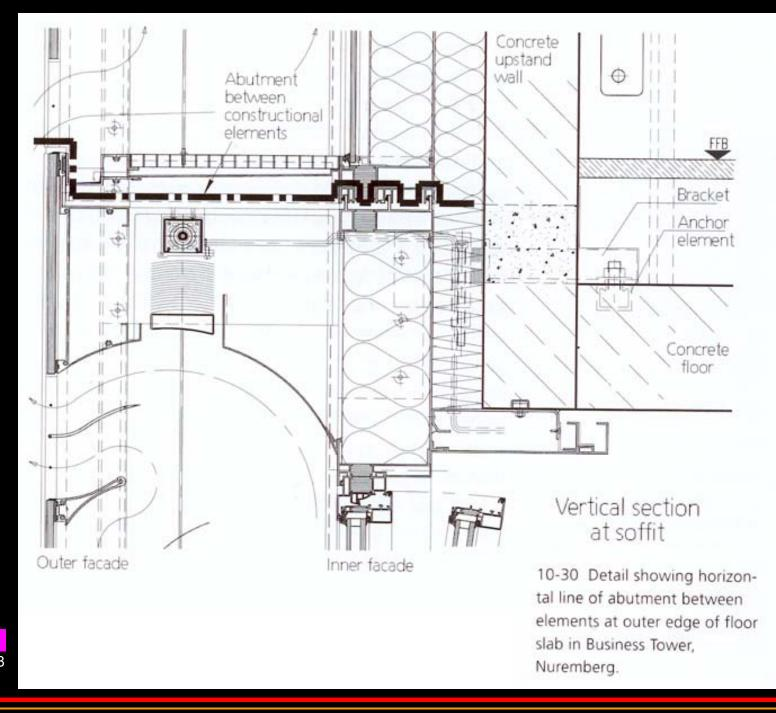
This image illustrates lifting a single element into position. The circular tower is actually segmented into a multi faceted circular plan, each component rectangular in itself.

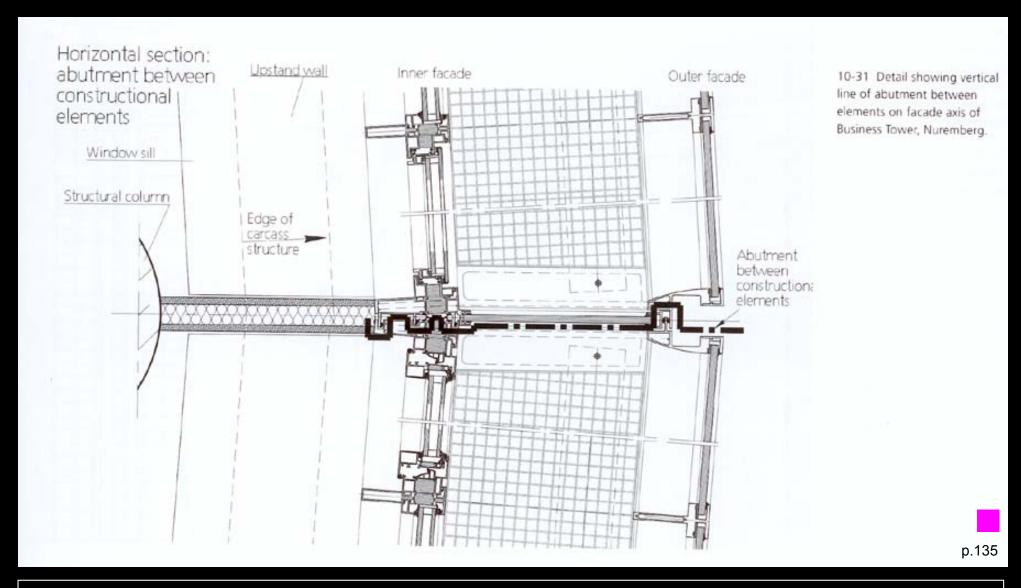
Prefabrication is the only way to create some economy of cost and time in this type of project.

Overall view of tower, module installation in progress.



A very high degree of articulation is required in the assembly to control and direct the air flow.





The system is created with strict modularity to ensure that the components fit together properly. This can include working with odd geometries given the circular nature of this tower.

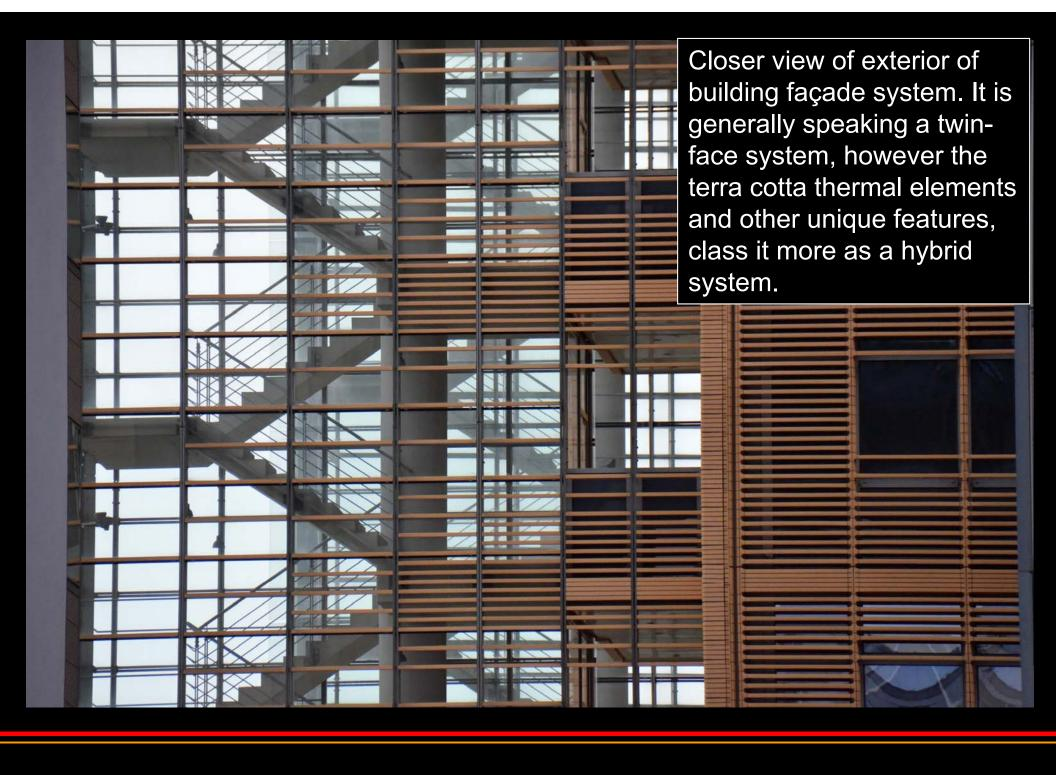
Debis Building, Potsdamer Platz, Berlin

1998


Renzo Piano Workshop


hybrid type façade





Detailed view of some of the terra cotta elements that are used in the cavity for both shading and thermal mass heat control.

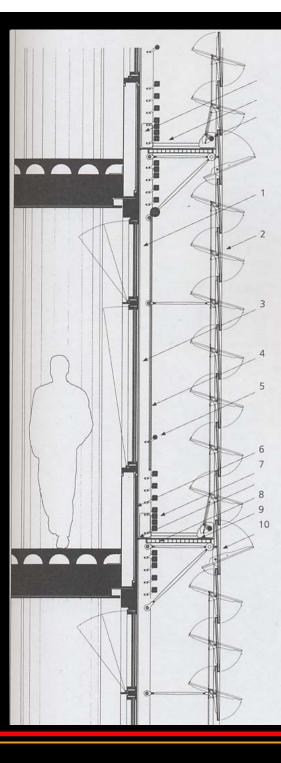





#### **Section of façade**

- 1 Tilt-and-turn window
- 2 Glass slats
- 3 Tilt-and-turn window (much like a jalousie)
- 4 Solar shading device
- 5 Rail, clad in terracotta
- 6 Fire resistant panels
- 7 Terracotta façade panel
- 8 Stainless steel grating
- 9 Safety glass
- 10 Fixed pane

The building users can control the fresh air entering the building by adjusting the angle of the outer glass slats as well as by two tilt type windows on the interior. The façade cavity is compartmentalized by floor.



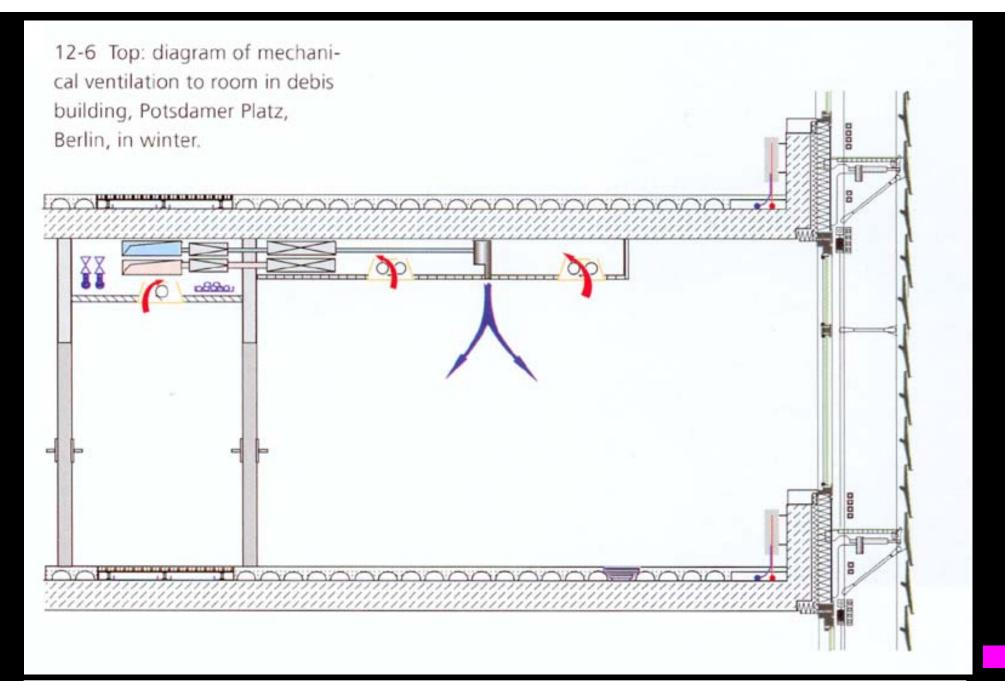


View along air space.

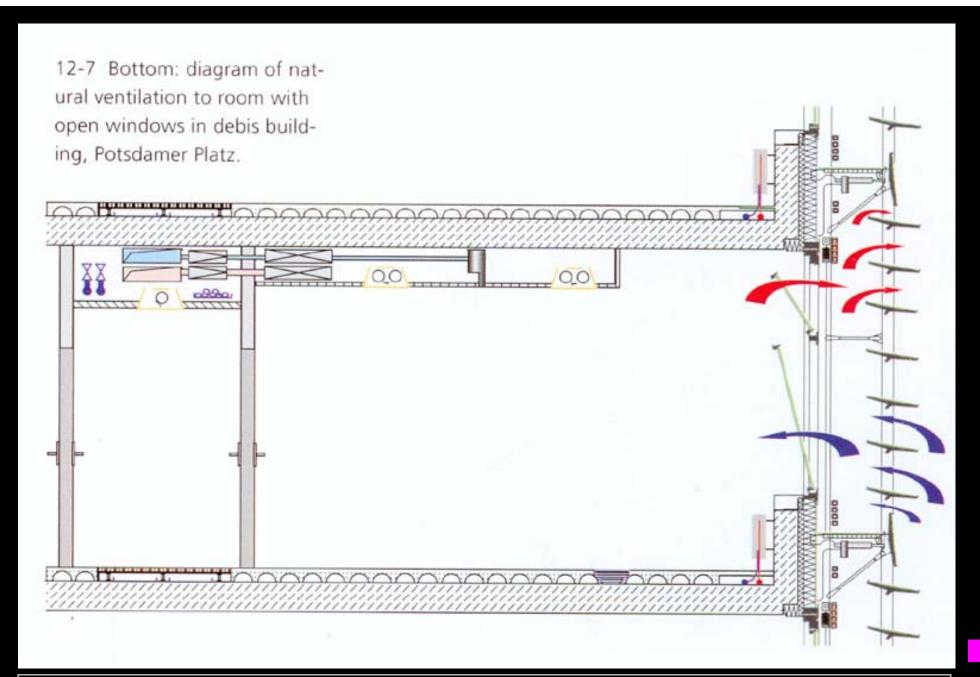
Note that the width is more than adequate for cleaning access.

In commercial buildings this does create issues with gross to net area calculations and "rentable space".





Mechanical ventilation, winter condition, exterior vents closed (heating mode).



Interior view of typical office, looking through double façade.



#### Swiss Re Headquarters, London, 2004 Architect: Sir Norman Foster



An ingenious use of natural ventilation creates an environmentally progressive working space. Daylight flooded interiors and the 360° panoramic view are complemented by superior, Class A performance specifications.

The building's fully glazed double-skinned façade is cooled by extract air from the offices, thus reducing the overall heat load. The façade has been designed to allow safe and efficient access to all internal and external glazing and cleanable surfaces. Goods access and handling areas are provided at basement level serviced by a vehicular access ramp from St Mary Axe.

A high performance grade A specification providing:

- •Design criteria of one person per 10 sq m.
- •Four pipe fan coil air conditioning system combined with
- the option for natural ventilation.
- •2.75m typical finished floor to ceiling height.
- •150mm raised floors.
- •16 high-speed, high-capacity passenger lifts.
- •1.5m planning grid.

http://www.30stmaryaxe.com/



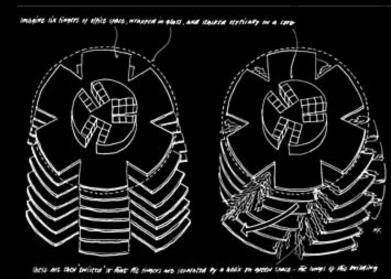
#### Structure and Cladding

The 180m tall tower is supported by a highly efficient structure consisting of a central core and a perimeter diagrid – a grid of diagonally interlocking steel elements. Some traditional central cored buildings of this height would use the core as a means of providing the necessary lateral structural stability. Because of the inherent stiffness of the external diagrid, the central core is required to act only as a load-bearing element and is free from diagonal bracing, producing more flexible floor plates.




The fully glazed skin of the building allows the occupants to enjoy increased external awareness and the benefits of daylight. The glazing of the office areas comprises two layers of glass with a cavity, which is ventilated by the used air drawn from the offices. This enables solar radiation to be intercepted before it reaches the office spaces to reduce the typically large air conditioning load.

The cladding of the lightwells consists of simple operable and fixed double glazed panels with tinted glass and a high-performance coating to reduce the penetration of solar radiation.





The structural steel "diagrid" has become popular in current buildings and presents geometrical issues when detailing the cladding systems.





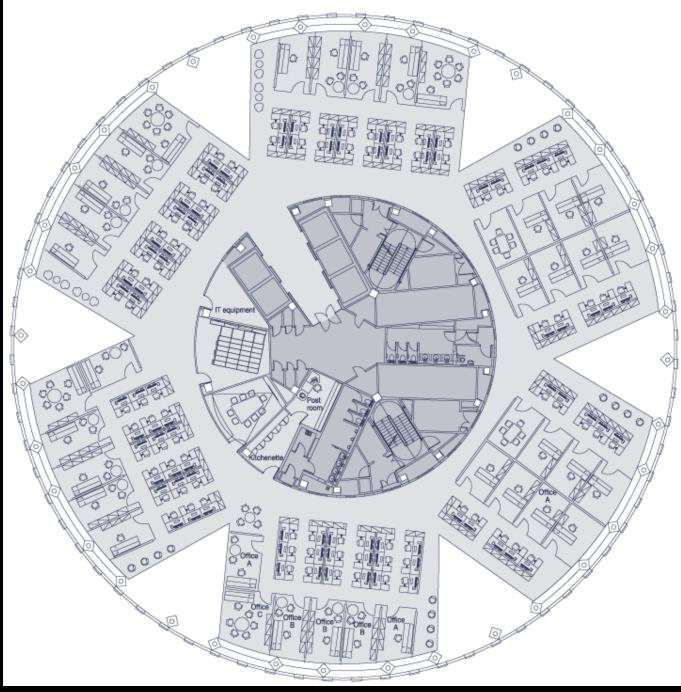


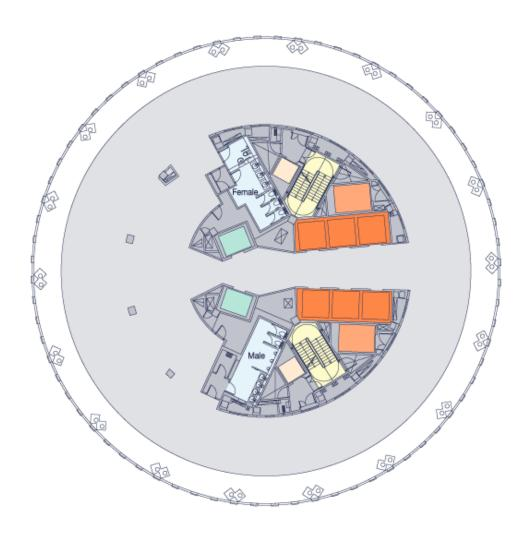






The building was used as a recognizable backdrop in "Basic Instinct 2"






608 sq m 6,542 sq ft

- Passenger Lift
  Goods Lift
  Fire Lift
  Fire Stairs
  Toilets

- Core Area
  Floor Area
  Line of Floor Above










Office Building, Berlin Petzinka Pink and Partners

ventilated, acoustic buffer façade












## Office Building, Berlin

ventilated, acoustic buffer façade










Operable windows on inside that tilt inward and operable vent at top of external pane of glass allow for flow through ventilation.

Lightweight venetian type blinds protected in cavity.


What are the issues regarding cleaning and access?




## Office Building, Berlin

sealed, acoustic buffer façade









# Office Building, Berlin

moveable blinds as second skin – modified hybrid type of application










# Office Building, Berlin

moveable blinds as second skin – lower part of shade is fixed to act as a balcony railing.







GSW Headquarters, Berlin


Sauerbruch Hutten Architekten w/Arup 2000

twin face system










# Hot Climate Double Façades

- Issues of extreme heat lead to a priority for SOLAR AVOIDANCE
- Major issues with humidity
- Often problems associated with windborne sand
- Two types of façades have developed:
  - Where the exterior skin is a modified "mashrabiya" and is not glazed
  - Where the exterior skin is glazed but the shading devices are placed inside the building

# Mashrabiya shading



The New Souk and Masdar City, Abu Dhabi, UAE – Foster + Partners

A louvered skin that is traditionally made from a wooden lattice. Affords airflow, prevents major solar penetration and provides privacy. Traditional Islamic vernacular.

## Al Bahar Towers Abu Dhabi, UAE


Aedas Architects w/ Arup

2011

A responsive shading façade covers the east, west and south faces of the towers.

North façade left clear for views to the city.







## Doha Tower Doha, Qatar

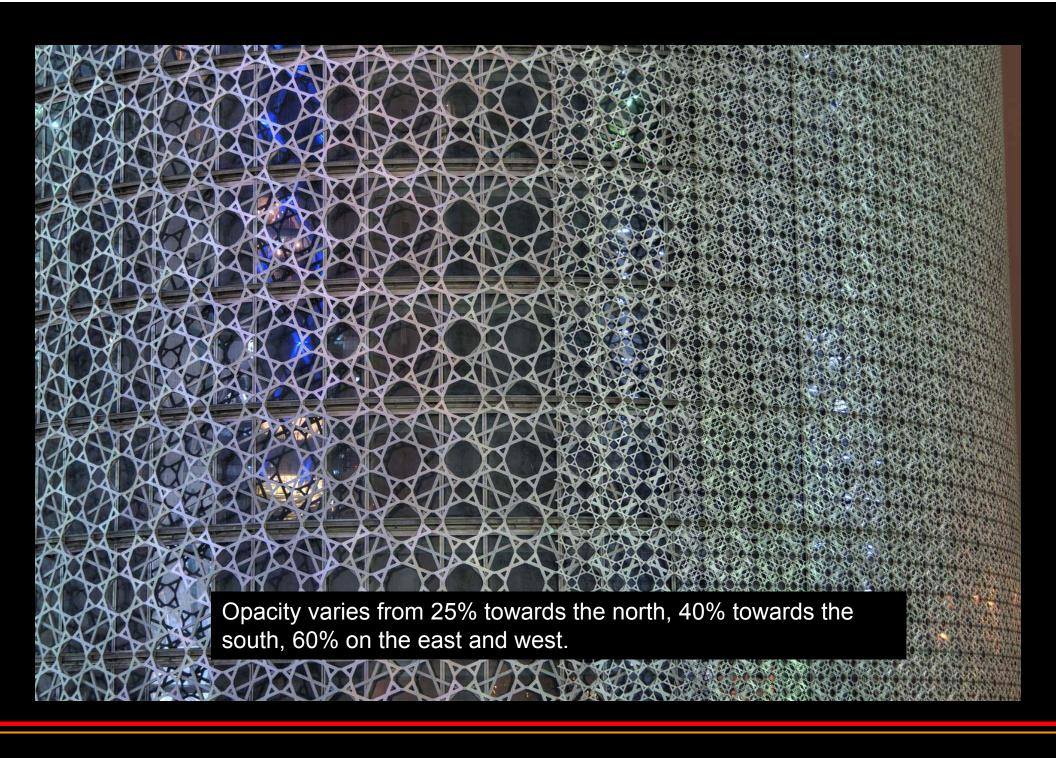
#### **Ateliers Jean Nouvel**

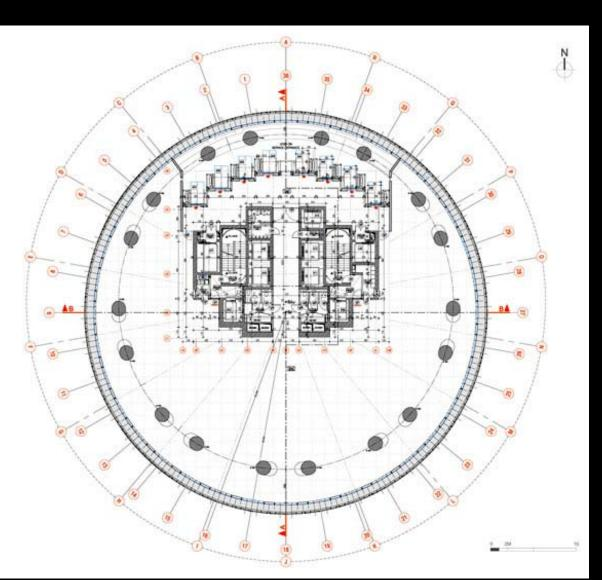
#### 2010

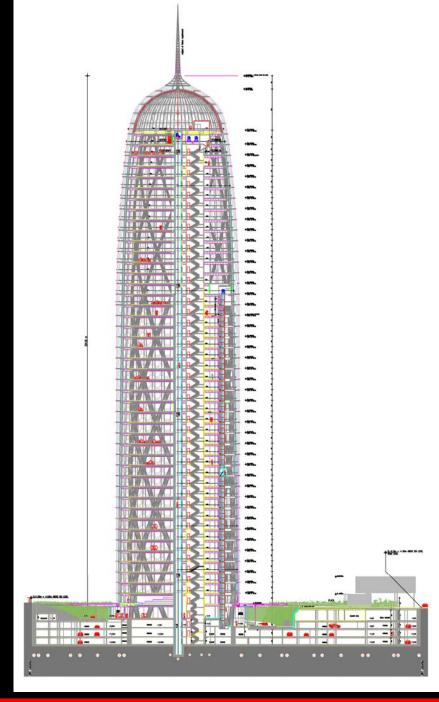
A fixed exterior skin that acts as a shading device covers the all glass façade of the tower.


Opacity is varied according to the orientation.

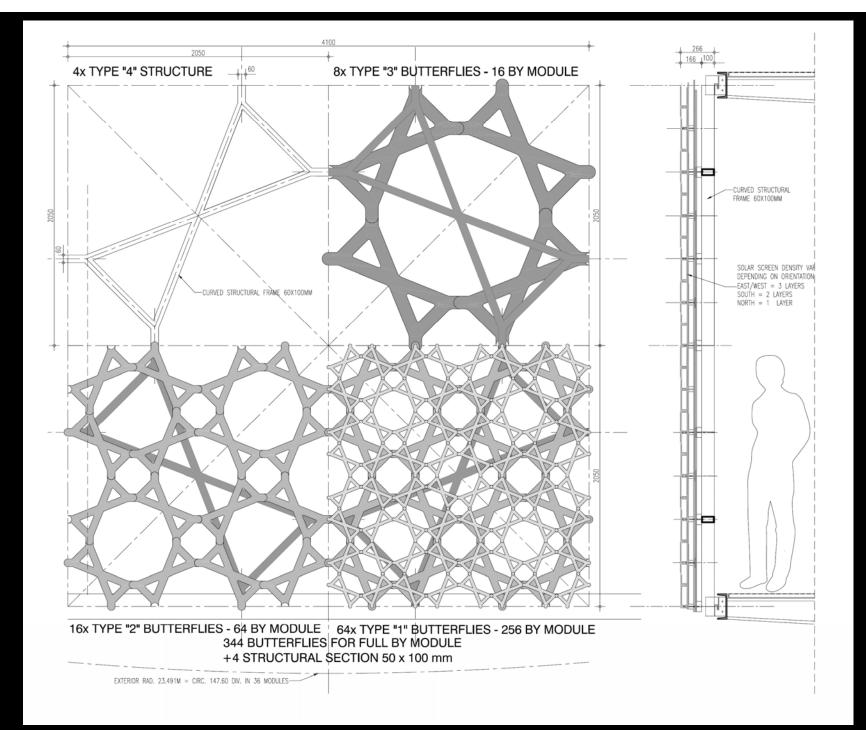


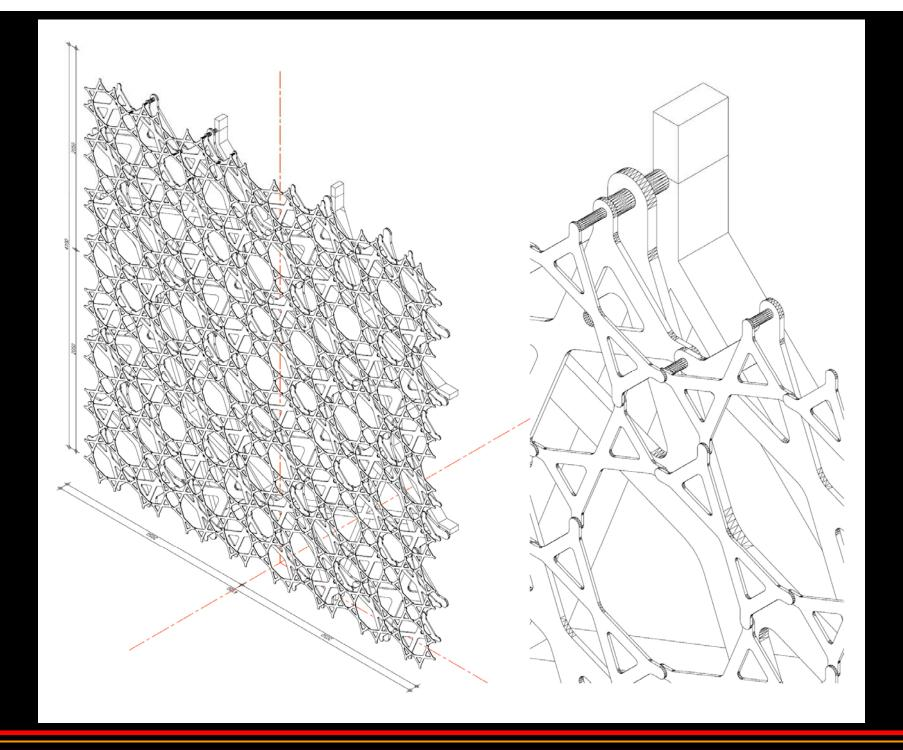












# Capital Gate Abu Dhabi, UAE

**RMJM Architects** 

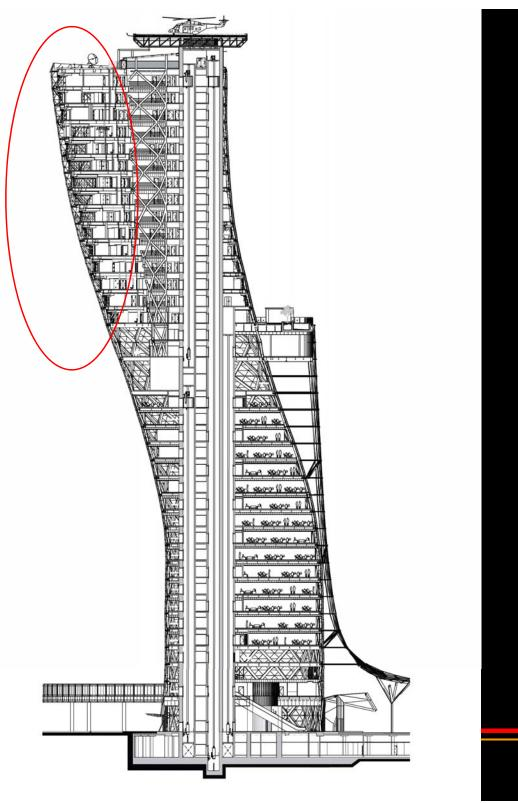
2012

Leans backwards 18°

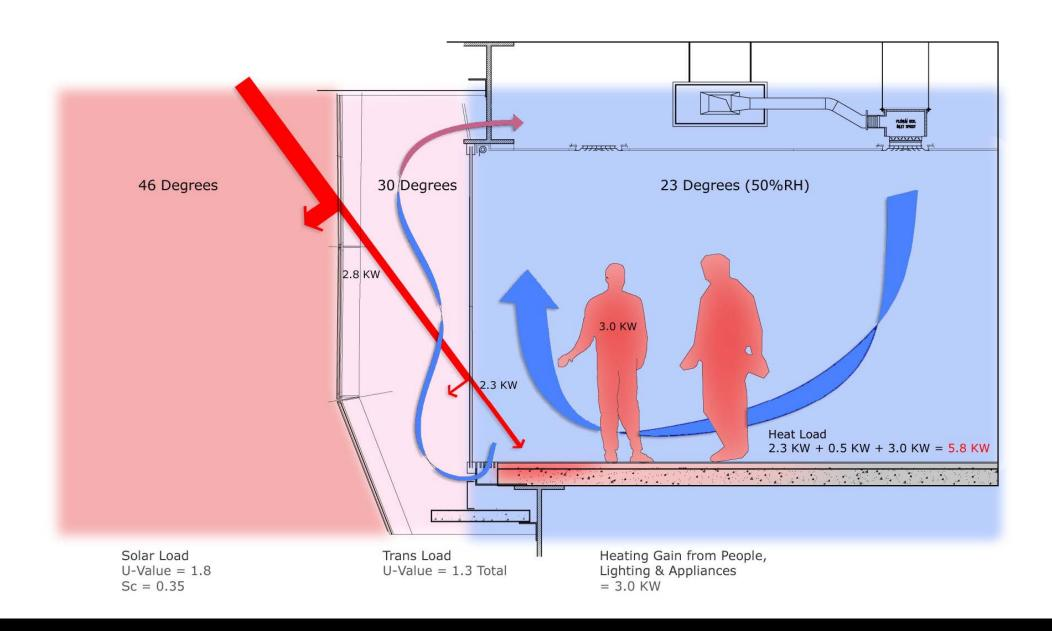
Front side uses a metal screen for shading as the second façade


Top side opposite uses a more classic extract-air type façade to buffer the heat.

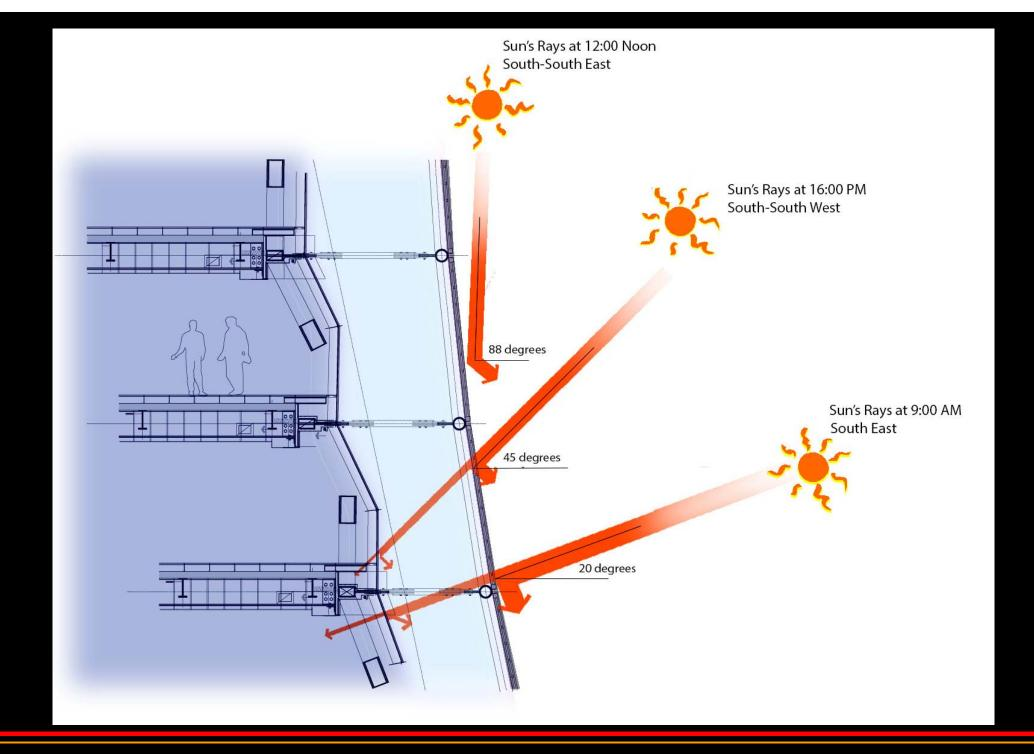















# Looking to the Future:

# Double Skins and Environmental Design:

The key "green" strategies of double façade buildings are noted as:

- provision of natural ventilation
- control of solar heat gain
- high levels of daylighting
- provision and protection of shading devices
- reduction in reliance on and size of mechanical systems
- high level of occupant comfort

#### References:

- "Double-Skin Façades: Integrated Planning." Oesterle, Lieb, Lutz, Heusler. Prestel, 2001.
- "Intelligent Skins." Michael Wigginton + Jude Harris. Gray Publishing, 2002.
- "The Technology of Ecological Building." Klaus Daniels. Birkhauser, 1997.
- "Bioclimatic Skyscrapers: Hamzah & Yeang." T.R. Hamzah + Yeang Sdn. Bhd. Ellipsis. 1994.
- "Sustainable Architecture and High Technology: Eco-Tech." Catherine Slessor. 1997/2001.
- "The Green Skyscraper."